

Electronics

Slim Interface Relay SNR

- 1 pole 6 A, 1 CO contact
- Sensitive coil 170 mW
- 4 kV coil-contact, 6 / 8 mm clearance/creepage
- Reinforced insulation (protection class II, VDE 0601)
- Reduced system width for increased packing density on the
- RoHS compliant (Directive 2002/95/EC) as per product date code 0404

Applications

Interface technology, panel boards, mechanical engineering, process control



F0270-A

SCHRACK

Approvals

REG.-Nr. 6666, **c 71 us** E214024

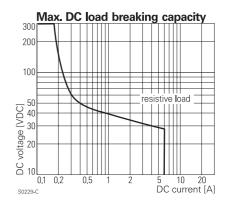
Technical data of approved types on request

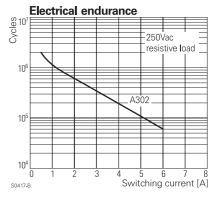
Contact data		
Contact configuration	1C	O
Contact set	single o	contact
Type of interruption	micro disc	connection
Rated current	6	A
Rated voltage / max.switching voltage AC	240/40	0 VAC
Maximum breaking capacity AC	1500) VA
Limiting making capacity, max 4 s, duty factor	10% 10	A
Contact material	AgSnO ₂	AgSnO ₂
		gold plated
Minimum contact load	100mA, 12V	50mW
Machanical and range	10,406	avalaa


		gold plated
Minimum contact load	100mA, 12V	50mW
Mechanical endurance	10x10 ⁶ c	ycles
Rated frequency of operation with / without load	6 /1200	min ⁻¹

Contact ratings

••••••		
Туре	Load	Cycles
V23092-****-A302	3(1,5)A, 250VAC, 85°C, 1mm mounting distance,	
	6 cycles / min, EN60730-1	100x10 ³
V23092-****-A302	5(1,5)A, 250VAC, 85°C, 0,5mm mounting	
-A802	distance, 6 cycles / min, EN60730-1	10x10 ³
V23092-	Pilot Duty R300 28VDC, 85°C, 6000 cycles, UL508	
V23092-	Pilot Duty B300 240VAC, 85°C, 6000 cycles, UL508	



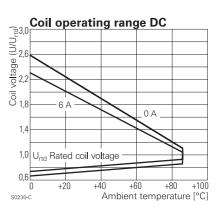




Coil versions, DC-coil

00	,				
Coil	Rated	Operate	Release	Coil	Rated coil
code	voltage	voltage	voltage	resistance	power
	VDČ	VDC	VDČ	Ohm	mW
005	5	3.5	0.25	147±10%	170
012	12	8.4	0.6	848±10%	170
024	24	16.8	1.2	3390±10%	170
048	48	33.6	2.4	10600±15%	217
060	60	42.0	3.0	20500±15%	176

All figures are given for coil without preenergization, at ambient temperature +23°C Other coil voltages on request





SCHRACK

Dimensions

28,0 max

Electronics

Slim Interface Relay SNR (Continued)

Insulation		
Dielectric strength coil-contact circuit	400	OO V _{rms}
open contact circuit	100	OO V _{rms}
Clearance / creepage coil-contact circuit	≥ 6	6 / 8 mm
Material group of insulation parts	≥	≥ IIIa
Tracking index of relay base	PT	TI 250
Insulation to IEC 60664-1		
Type of insulation coil-contact circuit	rein	nforced
open contact circuit	fun	ctional
Rated insulation voltage	250 V	
Pollution degree 3		2
Rated voltage system	230 V	400 V
Overvoltage category	III	

Other data RoHS - Directive 2002/95/EC compliant as per product date code 0404 Flammability class according to UL94 V-0 -40...+85°C 5 / 2,5 ms Ambient temperature range Operate- / release time Bounce time NO / NC contact 1,5 / 5 ms 10/5g Vibration resistance (function) NO / NC contact 10 / 5 g Shock resistance (function) NO / NC contact Shock resistance (destruction) 30 g Category of protection RTIII - wash tight Mounting distance 0 mm, dense packing 6 g 20 / 1000 pcs Relay weight Packaging unit

Accessories For details see datasheet Accessories Slim Interface Relay SNR

Relay Packages

Complete packages consisting of a relay mounted on a socket see Relay Package SNR

Product key 2 3 0 9 2 Α A 1 Type Version A1 standard, wash tight Coil Coil code: please refer to coil versions table Contact system A standard Contact material 2 AgSnO₂, gold plated 3 AgSnO₂ Contact configuration 01 1 CO contact Other types on request

Product key	Version	Contacts	Cont. material	Coil	Part number
V23092-A1005-A201	plug-in	1 CO contact	AgSnO ₂ , gold plated	5 VDC	0-1393236-1
V23092-A1005-A301	vertical version		AgSnO₂		0-1393236-2
V23092-A1012-A201	washable		AgSnO ₂ , gold plated	12 VDC	0-1393236-4
V23092-A1012-A301			AgSnO₂		0-1393236-7
V23092-A1024-A201			AgSnO ₂ , gold plated	24 VDC	2-1393236-1
V23092-A1024-A301			AgSnO₂		2-1393236-4
V23092-A1048-A201			AgSnO ₂ , gold plated	48 VDC	3-1393236-5
V23092-A1048-A301			AgSnO ₂		3-1393236-7
V23092-A1060-A201			AgSnO ₂ , gold plated	60 VDC	4-1393236-2
V23092-A1060-A301			AgSnO ₂		4-1393236-3