

### T-1 3/4 (5mm) BI-COLOR INDICATOR LAMP

PRELIMINARY SPEC

Part Number: L-5A9EGW-12.3SF

HIGH EFFICIENCY RED GREEN

#### **Features**

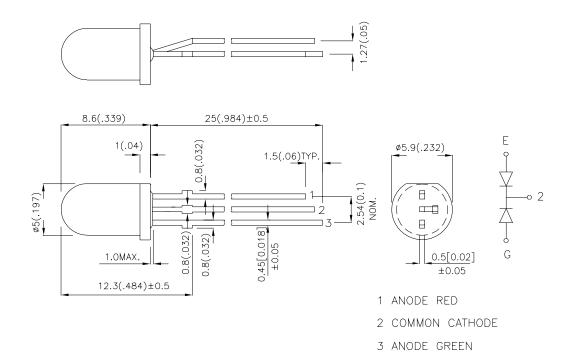
- **•**UNIFORM LIGHT OUTPUT.
- •LOW POWER CONSUMPTION.
- •3 LEADS WITH ONE COMMON LEAD.
- ●I.C. COMPATIBLE.
- ●LONG LIFE SOLID STATE RELIABILITY.
- ●RoHS COMPLIANT.

#### **Description**

The High Efficiency Red source color devices are made With Gallium Arsenide Phosphide on Gallium Phosphide Orange Light Emitting Diode.

The Green source color devices are made with Gallium Phosphide Green Light Emitting Diode.

### **Package Dimensions**



- 1. All dimensions are in millimeters (inches).
- 2. Tolerance is ±0.25(0.01") unless otherwise noted.
- Lead spacing is measured where the leads emerge from the package.
  Specifications are subject to change without notice.

SPEC NO: DSAD3200 **REV NO: V.6** DATE:JUL/02/2006 **PAGE: 1 OF 3** DRAWN: Y.L.LI

APPROVED: J. Lu CHECKED: Allen Liu

# Kingbright

# **Selection Guide**

Part No.	Dice	Lens Type	lv (mcd) [2] @ 20mA		Viewing Angle [1]
		7.	Min.	Тур.	2 θ 1/2
L-5A9EGW-12.3SF	HIGH EFFICIENCY RED (GaAsP/GaP)	WHITE DIFFUSED	10	55	40°
	GREEN (GaP)	WITH DIFFOSED	18	55	

- θ1/2 is the angle from optical centerline where the luminous intensity is 1/2 the optical centerline value.
  Luminous intensity/ luminous Flux: +/-15%.

# Electrical / Optical Characteristics at Ta=25°C

Symbol	Parameter	Device	Тур.	Max.	Units	Test Conditions
λpeak	Peak Wavelength	High Efficiency Red Green	627 565		nm	I <sub>F</sub> =20mA
λD [1]	Dominant Wavelength	High Efficiency Red Green	625 568		nm	I <sub>F</sub> =20mA
Δλ1/2	Spectral Line Half-width	High Efficiency Red Green	45 30		nm	I <sub>F</sub> =20mA
С	Capacitance	High Efficiency Red Green	15 15		pF	V <sub>F</sub> =0V;f=1MHz
V <sub>F</sub> [2]	Forward Voltage	High Efficiency Red Green	2.0 2.2	2.5 2.5	V	I <sub>F</sub> =20mA
I <sub>R</sub>	Reverse Current	High Efficiency Red Green		10 10	uA	V <sub>R</sub> = 5V

#### Notes:

- 1.Wavelength: +/-1nm.
- 2. Forward Voltage: +/-0.1V.

# Absolute Maximum Ratings at Ta=25°C

Parameter	High Efficiency Red	Green	Units		
Power dissipation	105	105	mW		
DC Forward Current	30	25	mA		
Peak Forward Current [1]	160	140	mA		
Reverse Voltage	5	5	V		
Operating/storage Temperature	Temperature -40°C To +85°C				
Lead Solder Temperature [2]	260°C For 3 Seconds				
Lead Solder Temperature [3]	260°C For 5 Seconds				

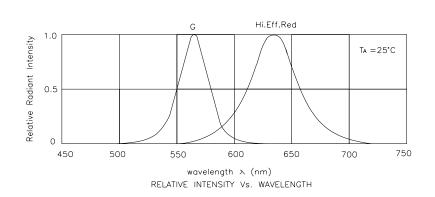
- 1. 1/10 Duty Cycle, 0.1ms Pulse Width.
- 2. 2mm below package base.
- 3. 5mm below package base.

DATE:JUL/02/2006 SPEC NO: DSAD3200 **REV NO: V.6** PAGE: 2 OF 3

DRAWN: Y.L.LI

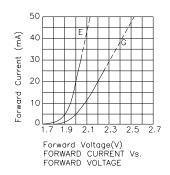
APPROVED: J. Lu **CHECKED: Allen Liu** 

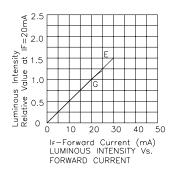
# Kingbright

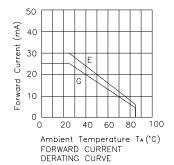


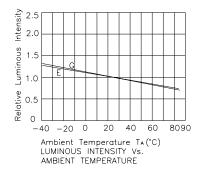
### High Efficiency Red / Green

# L-5A9EGW-12.3SF

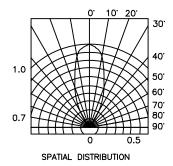








DRAWN: Y.L.LI



SPEC NO: DSAD3200 REV NO: V.6 DATE:JUL/02/2006 PAGE: 3 OF 3

APPROVED: J. Lu CHECKED: Allen Liu