

ANLY TIMER

H5CLR MULTI-FUNCTION DIGITAL TIMER



CHARACTERISTICS:

- Eleven field-selectable output modes accommodate a wide variety of applications
- 7-segment-display for clear display and effective monitoring
- All parameters set by scrollthrough menus accessed from the front panel
- Field-selectable time ranges from 0.001 second to 9999 hours
- Precision control possible to 0.001 second
- Four levels of key protection provided
- Count Up or Count Down mode user selectable
- Memory function available
- UL, C-UL recognized and CE certified

SPECIFICATION:

Operating voltage	AC/DC(V): 12~48 or 100~240		
Allowable operating voltage range	85~110% of rated operating voltage		
Rated frequency	50 / 60 Hz		
Contact rating	250VAC 5A (resistive load)		
Reset time	MAX 0.1s		
Reset time	Approx. 2.5VA		
Life	Mechanical: 5,000,000 times Electrical: 100,000 times		
Ambient temperature	-10 ~ +50°C		
Ambient humidity	MAX 85%RH		
Weight	Approx. 120g		

TYPE SELECTION:

Type	H5CLR-8	H5CLR-8G	H5CLR-11	H5CLR-11M		
Time range	9.999s / 99.99s / 999.9s / 9999s / 999.9m / 9999m / 999.9h / 9999h / 99m59s / 99h59m					
Output contact	2C or 1A1C	G Type	2C(1A1C) + G Type	M Type		
Memory		0	0	0		
External Reset		0	0	0		
External Start		0	0	0		
External Gate				0		
Key protect(K/P)				0		

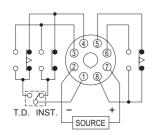
CONNECTION:

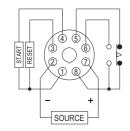
H5CLR-8

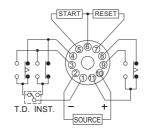
H5CLR-8G

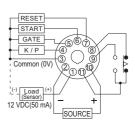
H5CLR-11

H5CLR-11M



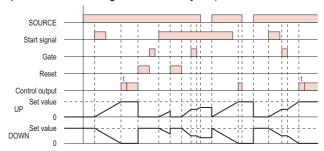






TIMING CHART:

Output mode A: Signal ON delay 1 (Timer resets when power comes ON.)

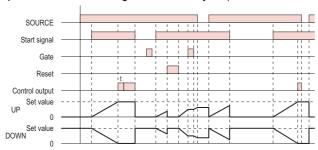


Timing starts when the start signal goes ON.

While the start signal is ON, the timer starts when the power comes ON or when the reset input goes OFF.

The control output is controlled using a sustained or one-shot time period.

Output mode A-1: Signal ON delay 2 (Timer resets when power comes ON.)

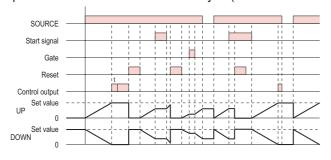


Timing starts when the start signal goes ON, and is reset when the start signal goes OFF.

While the start signal is ON, the timer starts when the power comes ON or when the reset input goes OFF.

The control output is controlled using a sustained or one-shot time period.

Output mode **A-2**: Power ON delay 1 (Timer resets when power comes ON.)

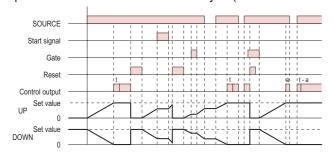


Timing starts when the reset input goes OFF.

The start signal disables the timing function (ie., same function as the gate input).

The control output is controlled using a sustained or one-shot time period.

Output mode A-3: Power ON delay 2 (Timer dose not reset when power comes ON.)

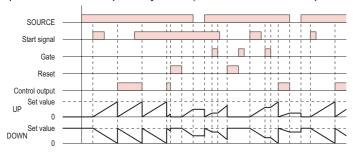


Timing starts when the reset input goes OFF.

The start signal disables the timing function (ie., same function as the gate input).

The control output is controlled using a sustained or one-shot time period.

Output mode **B**: Repeat cycle 1 (Timer resets when power comes ON.)

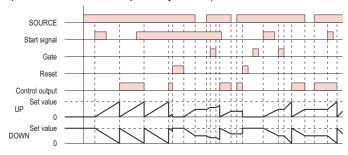


Timing starts when the start signal goes ON.

The status of the control output is reversed when time is up (OFF at start).

While the start signal is ON, the timer starts when the power comes ON or when the reset input goes OFF.

Output mode **B-1**: Repeat cycle 2 (Timer dose not reset when power comes ON.)

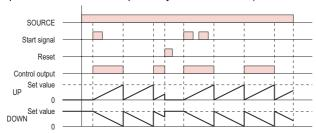


Timing starts when the start signal goes ON.

The status of the control output is reversed when time is up (OFF at start).

While the start signal is ON, the timer starts when the power comes ON or when the reset input goes OFF.

Output mode **B-2**: Repeat cycle ON start (Timer resets when power comes ON.)

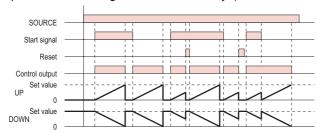


Timing starts when the start signal goes ON.

The status of the control output is reversed when time is up (OFF at start).

While the start signal is ON, the timer starts when the power comes ON or when the reset input goes OFF.

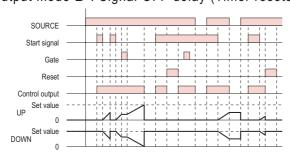
Output mode **C**: Signal ON/OFF delay (Timer resets when power comes ON.)



Timing starts when the start signal goes ON or OFF.

The status of the control output is ON when the start signal goes ON or OFF.

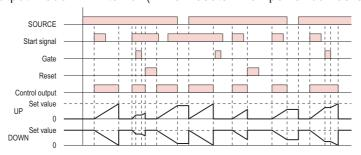
Output mode **D**: Signal OFF delay (Timer resets when power comes ON.)



The control output is ON when the start signal is ON(except when the power is OFF or the reset is ON).

The timer is reset when the time is up.

Output mode **E**: Interval (Timer resets when power comes ON.)

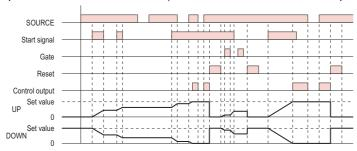


Timing starts when the start signal comes ON.

The control output is reset when time is up.

While the start signal is ON, the timer starts when power comes ON or when the reset input goes OFF.

Output mode \mathbf{F} : Cumulative (Timer does not reset when power comes ON.)

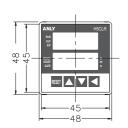


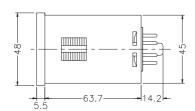
Start signal enables timing (timing is stopped when the start signal is OFF or when the power is OFF)

A sustained control output is used.

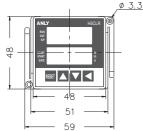
DIMENSIONS: (mm)

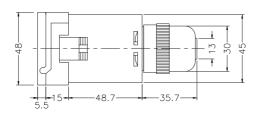
N type(Surface Mounting): Using P2CF-08, PF085A Socket or PF113A Socket(for H5CLR-11/11M use only)

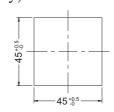




Y type(Flush Mounting): Using Y50 Frame & US-08 Socket, P3G-08 Socket or P3G-11 Socket(for H5CLR-11/11M use only)







ANLY ELECTRONICS CO., LTD.

http://www.anly.com.tw

TAIWAN MAIN OFFICE: ANLY ELECTRONICS CO., LTD.

No.19, Lane 202, Fushou St., Shinjuang City, Taipei, Taiwan 242

TEL: +886-2-2996-3202 FAX: +886-2-2996-2017

MALAYSIA BRANCH: JUSTY ELECTRONICS (M) SDN, BHD.

No.1, Jalan 6/89B, Kawasan Perindustrian Trisegi, Batu 3 1/2 Off Jalan Sungei Besi, 57100 Kuala Lumpur, Malaysia

TEL: +60-3-7983-5758 FAX: +60-3-7981-5052

HONG KONG BRANCH: ANLY ELECTRONICS (HK) LTD.

Flat K, 13/F, Edward Mansion, 141 Prince Edward Road W., Kowloon, Hong Kong

TEL: +852-2397-2505 FAX: +852-2397-6080

CHINA SALES OFFICE: ANLY TECHNOLOGY (WUXI) CO., LTD.

Room 3D, Zhaofeng Building, No.9, Álley 396, Changning Rd., Changning District, Shanghai, China 200042

TEL: +86-21-6213-9371 FAX: +86-21-6212-3483