

Catalog: 1654001 Issue Date: 06.2011

#### **Multipurpose Power Line RFI Filter for Emission Control**

# V and W Series



UL Recognized CSA Certified VDE Approved<sup>1</sup>



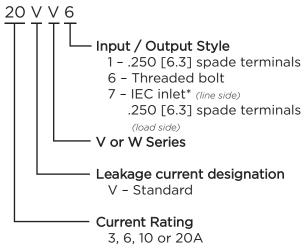
## **V** Series

- Offers an N = 3 ("T") Line to Ground impedance to common mode and an N = 5 "Dbl. Pi") impedance for Line to Line differential mode interference
- Designed for susceptibility use when equipment impedance at RF frequencies is low

#### W Series

- Offers an N = 4 ("Dbl. L") Line to Ground impedance for common mode and an N=5 ("Dbl. Pi") impedance for Line to Line differential mode interference
- Designed for use when equipment impedance at RF frequencies is high
- Two stage construction provides excellent suppression at high frequencies

# **Ordering Information**



\*IEC 60320-1 C20 inlet mates with C19 connector

# W1/W1 W6/W6

# **Specifications**

Maximum leakage current each Line to Ground:

@ 120 VAC 60 Hz: .5 mA @250 VAC 50 Hz: .82 mA

Hipot rating (one minute):

Line to Ground: 2250 VDC
Line to Line: 1450 VDC

Rated Voltage (max): 250 VAC

Operating Frequency: 50/60 Hz

Rated Current: 3 to 20A\*

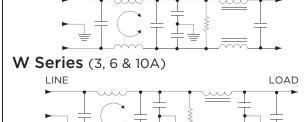
**Operating Ambient Temperature Range** 

(at rated current  $I_r$ ): -10°C to +40°C In an ambient temperature ( $T_a$ ) higher than +40°C the maximum operating current ( $I_o$ ) is calculated as follows:  $I_o = I_r \sqrt{(85-T_a)/45}$ 

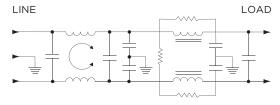
# **Electrical Schematics**

LINE

#### **V** Series



# W Series (20A)



<sup>1</sup>20VW7, 20A model tested by Underwriters Laboratories to US and Canadian requirements and is VDE approved at 16A, 250VAC

LOAD

Catalog: 1654001

Issue Date: 06.2011



#### Multipurpose Power Line RFI Filter for Emission Control (continued)

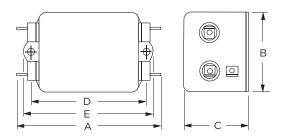
# V and W Series

## **Available Part Numbers**

3VV1	3VW1
6VV1	3VW1
10VV1	10VW1
20VV1	20VW1
20VV6	20VW6
	20VW7*

# **Case Styles**

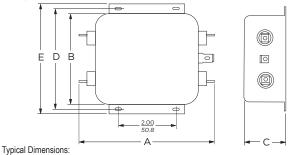
**V1 / W1** (3, 6 & 10A)



Typical Dimensions:

Line/Load Terminals (4): Ground Terminal (1): Mounting Holes (2): .250 [6.3] with .07 [1.8] Dia. hole .250 [6.3] with .07 x .16 [1.8 x 3.8] slot .188 [4.78] Dia.

# **V1 / W1** (20A)



ypical Dimensions: Line/Load Terminals (4): Ground Terminal (1):

Mounting Slots (4):

.250 [6.3] with .07 [1.8] Dia. hole .250 [6.3] with .07 x .16 [1.8 x 3.8] slot .250 x .156 [6.35 x 3.96] Dia.

## 

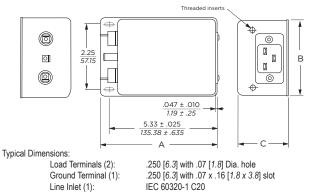
Typical Dimensions:
Terminals (5):
Mounting Slots (4):

8-32, Torque 18 lbf-in. [2.03 N-m] max.  $\pm$  2 [.22] .250 x .156 [6.35 x 3.96] Dia.

**←** C →

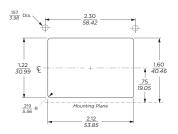
# Case Styles (continued)

## VW7



## **Recommended Panel Cutout**

Tapped Inserts (2):



6-32 x 1/4

#### **Case Dimensions**

Part No.	Α	В	С	D	Е
Part No.	(max)	(max)	(max)	± .015 ± .38	(max)
3VV1, 3VW1	3.36	1.82	1.28	2.375	2.78
	85.3	46.2	32.5	60.33	70.6
6VV1, 6VW1	3.86	2.08	1.53	2.938	3.34
	98.0	52.8	38.9	74.63	84.8
10VV1, 10VW1	3.86	2.08	1.53	2.938	3.34
	98.0	52.8	38.9	74.63	84.8
20VV1, 20VW1	5.23	3.38	1.53	3.75	4.20
	132.8	85.9	38.9	95.25	106.7
20VV6, 20VW6	5.34	3.38	1.53	3.76	4.20
	135.64	85.9	38.9	95.5	106.7
20VW7	5.65	3.12	2.29	_	_
20 0 00 7	143.51	79.25	58.17		

\*20VW7, 20A model tested by Underwriters Laboratories to US and Canadian requirements and is VDE approved at 16A, 250VAC



Catalog: 1654001 Issue Date: 06.2011

#### Multipurpose Power Line RFI Filter for Emission Control (continued)

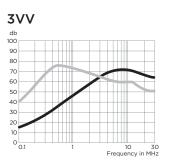
# V and W Series

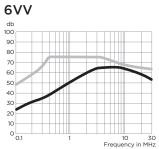
#### **Performance Data**

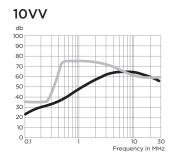
### **Typical Insertion Loss**

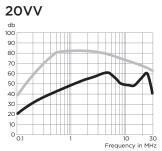
Measured in closed 50 Ohm system

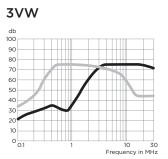
Common Mode / Asymmetrical (L-G)
Differential Mode / Symmetrical (L-L)

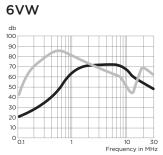


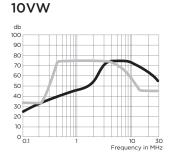


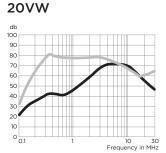












### **Minimum Insertion Loss**

Current

10A

20A

18

18

30

30

Measured in closed 50 Ohm system

Common Mode / Asymmetrical (Line to Ground)

Rating	.15	.5	1	2	5	10	20	30
V Series								
3A	15	27	38	47	55	55	50	48
6A	15	27	28	47	55	55	50	48
10A	15	27	38	47	55	55	50	48
20A	15	30	41	49	55	46	36	30
W Series								
3A	13	25	20	45	60	65	65	63
6A	18	30	34	40	65	65	57	47

34

34

40

40

65

65

65

65

57

57

47

47

Differential Mode / Symmetrical (Line to Line)

Current	Frequency - MHz							
Rating	.15	.5	1	2	5	10	20	30
V Series								
3A	25	25	65	63	60	52	50	50
6A	40	54	65	65	65	60	57	55
10A	25	25	65	63	60	52	50	50
20A	25	25	65	63	60	52	50	50
W Series								
3A	25	40	65	65	62	55	35	35
6A	30	54	65	65	60	55	38	38
10A	25	25	65	65	65	50	45	45
20A	25	25	65	65	65	50	45	45

Frequency - MHz

# **Mouser Electronics**

**Authorized Distributor** 

Click to View Pricing, Inventory, Delivery & Lifecycle Information:

# TE Connectivity:

<u>10VV1 20VV6 20VV1 20VW1 20VW6 20VW7 6VW1 6VV1 10VW1 3VW1 3VV1 10W1</u>