


# 59170 Sub-miniature Overmolded Reed Switch + 57045 Actuator





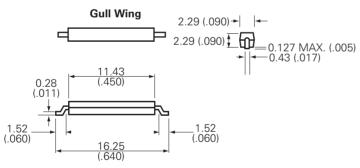
## **Agency Approvals**

Agency	Agency File Number
c <b>RL</b> us	E61760 E471070
(Ex)	DEMKO 14 ATEX 1393U

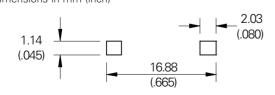
Note: Contact Littelfuse for specific agency approval ratings.

### **Dimensions**

Dimensions in mm (inch)



#### Soldering Footprint Dimensions in mm (inch)



# Description

The 59170 is a sub-miniature overmolded reed switch 11.43mm x 2.29mm x 2.29mm (0.450" x 0.090" x 0.090") with either straight or Gull Wing leads. It has normally open contact and capable of switching up to 200Vdc at 10W.

#### Note: The 57045 Actuator is sold separately.

### **Features**

- Two-part magnetically operated proximity switch
- Gull Wing, leaded
- Tape and reel option

### **Benefits**

- Suitable for pick and place
- No standby power requirement
- Operates through non-ferrous materials such as wood, plastic or aluminium

### **Applications**

- Position and Limit Sensing
- Security System Switch

- Solder reflow capable
- Thermoset overmolded material
- RoHS compliant
- Hermetically sealed, magnetically operated contacts continue to operate long after optical and other technologies fail due to contamination
- Door Switch

# 59170 Sub-miniature Overmolded Reed Switch + 57045 Actuator

# **Electrical Ratings**

Contact Type			Normally Open
Switch Type			1
Contact Rating <sup>1</sup>		VA/Watt - max.	10
Voltage <sup>3</sup>	Switching <sup>2</sup> Breakdown <sup>4</sup>	Vdc - max. Vac - max. Vdc - min.	200 140 250
Current <sup>3</sup>	Switching <sup>2</sup> Carry	Adc - max. Aac - max. Adc - max.	0.5 0.35 0.8
Resistance	Contact, Initial Insulation	Ω - max. Ω - min.	0.1 10 <sup>10</sup>
Capacitance	Contact	pF - typ.	0.3
Temperature	Operating	°C	-40 to +105
Product Characteristics			

Operate Time <sup>5</sup>		ms - max.	1.0
Release Time <sup>5</sup>		ms - max.	0.5
Shock <sup>6</sup>	11ms ½ sine	G - max.	100
Vibration <sup>6</sup>	50-2000 Hz	G - max.	30

Notes:

1. Contact rating - Product of the switching voltage and current should never exceed the wattage rating. Contact Littelfuse for additional load/life information.

2. When switching inductive and/or capacitive loads, the effects of transient voltages and/or currents should be considered. Refer to Application Notes AN108A and AN107 for details.

3. Electrical Load Life Expectancy - Contact Littelfuse with voltage, current values along with type of load.

4. Breakdown Voltage - per MIL-STD-202, Method 301.

5. Operate (including bounce)/Release Time - per EIA/NARM RS-421-A, diode suppressed coil (Coil II).

6. Shock and Vibration - per EIA/NARM RS-421-A and MIL-STD-202.

## Sensitivity Options (Using 57045 Actuator)

Select Option		S		т		U	
Switch Type		Pull-In AT Range	Activate Distance mm (inch) Average	Pull-In AT Range	Activate Distance mm (inch) Average	Pull-In AT Range	Activate Distance mm (inch) Average
1	Normally Open	10-15	6.5 (.255)	15-20	5.0 (.197)	20-25	4.6 (.181)

Note:

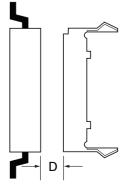
1. Pull-In AT Range: These AT values are the before molding and modification AT of the 59170.

2. The activation distance is average value post modification for the Gull wing option C or D.

## **Termination Specification**

#### **Termination Options**

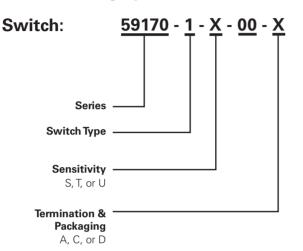
Select Option Description	
А	Leaded
С	Gull Wing bulk packed
D	Gull Wing tape and reel

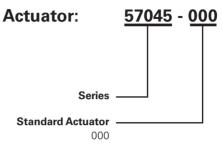




# 59170 Sub-miniature Overmolded Reed Switch + 57045 Actuator

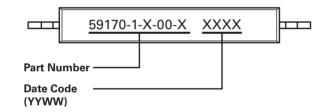
### **Part Numbering System**





Note: The 57045 Actuator is sold separately.

### **Product Marking**



### Packaging

Packaging Option	Packaging Specification	Quantity	Termination and Packaging Code	Taping Width
Bulk	Bulk	59170-1-X-00-A 800/box	А	N/A
Bulk	Bulk	59170-1-X-00-C 1500/box	С	N/A
Tape and Reel	EIA-RS-481-1	1500	D	32.00mm (1.260")