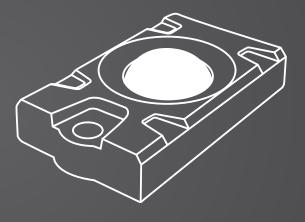
# LEDDEX Value Line

# LED Module for shallow signs

- \_Wide lighting angle 160°
- \_High luminous efficiency 75 lm/W
- CC driver
- \_3 years warranty
- Can be cut between every module







## GENERAL INFORMATION

## **FEATURES**

- \_High reliability LEDs
- \_Wide lighting angle lens 160°
- Constant current driver (CC)
- \_Can be cut between every module
- \_Attached 3M double-sided adhesive tape

## **APPLICATIONS**

- \_Typically used in small sized signage
- \_Can depth/returns: 40 80 mm
- \_Shallow light boxes
- \_Double-sided totems/pylons

## VISUAL APPEARANCE



#### TECHNICAL SPECIFICATIONS

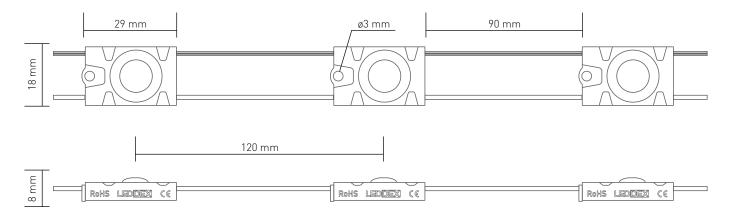
MAIN SPECIFICATIONS

Product code	LMV-LMIN-S-W1
Available colors	white
Color temperature, K	7000~8000K
Power, W	0.36W
Typical luminous flux, lm	27 lm
LED Type	2835
Dimensions	29 x 18 x 8 mm
Protection class	IP65 - fully enclosed body

#### OTHER SPECIFICATIONS

Drivers	Constant current (CC), Dimming: available					
Working temperature	-30C° ~ +50C°					
Cable length	Cable: 90 mm, Between centers: 120 mm					
Mounting	Double-sided adhesive tape and mounting hole					
Packaging	180 pcs. per bag, 1980 pcs. per outer carton					

#### TECHNICAL DRAWING





## LAYOUT AND SIZE COMPARISON

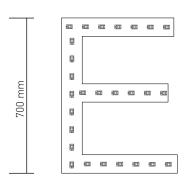
#### DEPTH RECOMMENDATION

VALUE SERIES LED MODULES

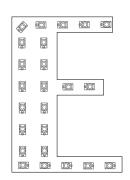
Product	Letter / Lightbox / Projector sign depth, mm																							
	40	50	60	70	80	90	100	110	120	130	140	150	160	170	180	190	200	210	22	0 23	) 240	250	)	
LMV-MINI-X2	•	•	•																					
LMV-LMIN-S-X1	•	•	•	•	•																			
LMV-LMID-S-X3		•	•	•	•	•	•	•	•	•	•	•												
LMV-LMAX-X3							•	•	•	•	•	•	•	•	•	•	•							

#### LAYOUT EXAMPLE

LMV-LMIN-S-X1 LED MODULE



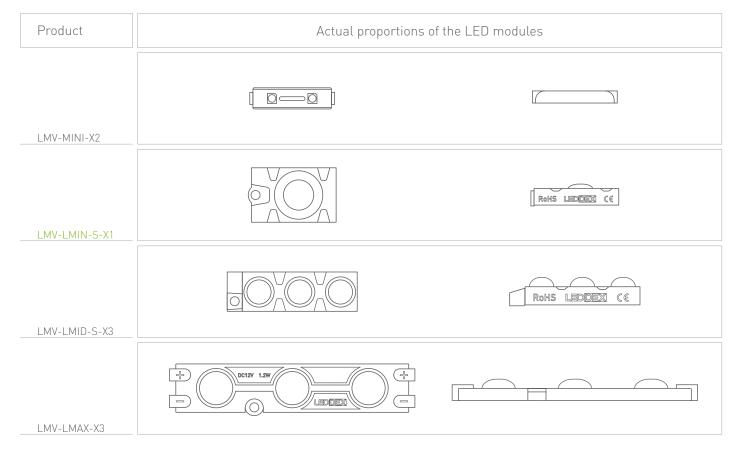
Height: 700 mm Stroke: 80 mm Depth: 50 mm Brightness: ~1600 lx Typeface: Arial



Height: 430 mm Stroke: 125 mm Depth: 40 mm Brightness: ~2650 lx Typeface: Britannic

## SIZE COMPARISON

VALUE SERIES LED MODULES

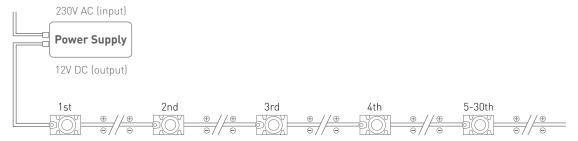




# CONNECTION IN SERIES AND PARALLEL

## CONNECTION

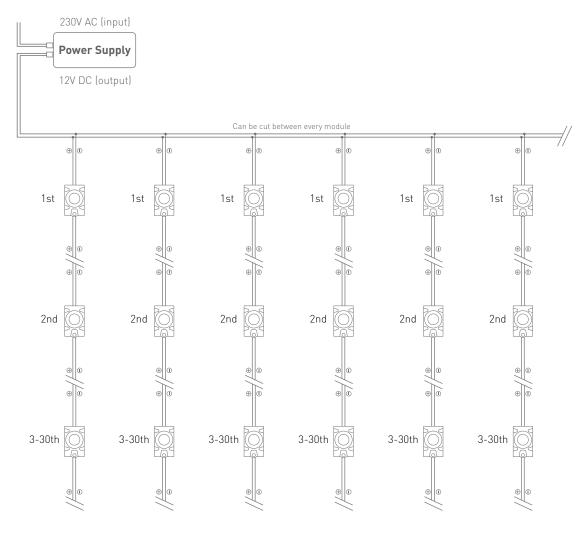
IN SERIES



Can be cut between every module

## CONNECTION

IN PARALLEL





# POWER SUPPLIES AND PACKAGING

## **POWER SUPPLIES**

MAX. NO. OF MODULES PER POWER SUPPLY

Product	LPS-12V18W Power: 18W	LPS-12V60W Power: 60W	LPS-12V100W Power: 102W
LMV-MINI-X2 (0.3W per pc.)	50	167	278
LMV-LMIN-S-X1 (0.36W per pc.)	42	140	233
LMV-LMID-S-X3 (0.72W per pc.)	21	69	117
LMV-LMAX-X3 (1.20W per pc.)	13	42	70

## **PACKAGING**

NO. OF MODULES PER PACKAGE

Product	Plastic bag	Outer carton
LMV-MINI-X2	500	10000
LMV-LMIN-S-X1	180	1980
LMV-LMID-S-X3	100	2000
LMV-LMAX-X3	30	1500