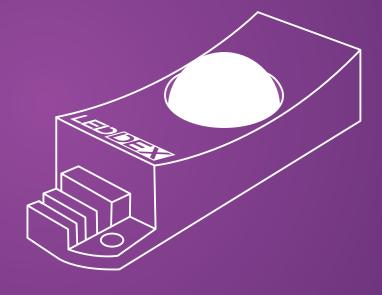
# LEDDEX Premium Line

LED Module for shallow and narrow signs

- Wide lighting angle 160°
- IC and CC drivers
- \_5 years warranty
- LEDs by SAMSUNG
- LM80 Rated
- \_Super narrow and slim body
- Flame retardant RESIN body
- \_Can be cut between every module





## GENERAL INFORMATION

#### **FEATURES**

- \_High reliability LEDs by SAMSUNG (3623)
- \_High luminous efficiency 70 lm/W
- \_Wide lighting angle lens 160°
- Intelligent Control driver (IC)
- \_Constant current driver (CC)
- \_LM80 Rated (>80% of max. light output after 5 years)
- \_Flame retardant RESIN body (meets UL94 V-1 flammability standard)
- \_Can be cut between every module
- \_Attached 3M double-sided adhesive tape

#### **APPLICATIONS**

- \_Typically used in shallow signs
- \_Can depth/returns: 40 100 mm
- \_Extremelly narrow letters from 20 millimiters
- \_Shallow light boxes
- \_Double-sided projecting signs

#### VISUAL APPEARANCE



#### TECHNICAL SPECIFICATIONS

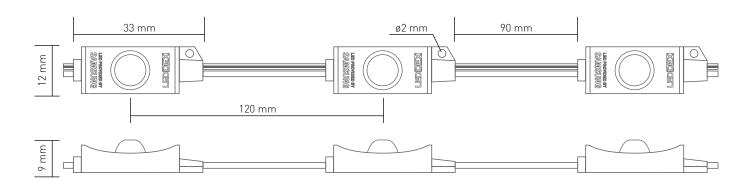
#### MAIN SPECIFICATIONS

Product code	LM-SAG2-W1
Available colors	white
Color temperature, K	6500~7000K
Power, W	0.6W
Typical luminous flux, lm	42 lm
LED Type	3623 (SAMSUNG LED)
Dimensions	33 x 12 x 9 mm
Protection class	IP67 - fully enclosed body, Flame retardant RESIN body

#### OTHER SPECIFICATIONS

Drivers	Intelligent Control (IC), Constant current (CC), Dimming: available					
Working temperature	-30C° ~ +50C°					
Cable length	Cable: 90 mm, Between centers: 120 mm					
Mounting	Double-sided adhesive tape and mounting hole					
Packaging	50 pcs. per bag, 200 pcs. per inner carton, 2400 pcs. per outer carton					

#### TECHNICAL DRAWING





### LAYOUT AND SIZE COMPARISON

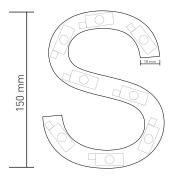
#### DEPTH RECOMMENDATION

PREMIUM SERIES LED MODULES

Product						L	ette	r/L	ight	box /	/ Pro	oject	tors	sign	dep	th, r	nm					
rroddet	40	50	60	70	80	90	100	110	120	130	140	150	160	170	180	190	200	210	220	230	240	250
LM-SAG2-W1	<b>*</b>	<b>*</b>	<b>*</b>	<b>*</b>	<b>*</b>	•	<b>*</b>															
LM-SAG1-X2					•	•	•	•	•	•	•	•										
LM-SAG1-X3												•	•	•	•	•	•	•	•	•	•	•
LM-SAG2R-W1			•	•	<b>*</b>	•	•	•	•	•	<b>*</b>	<b>*</b>	•	<b>*</b>	•	<b>*</b>	•					

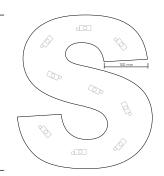
#### LAYOUT EXAMPLE

LM-SAG2-W1 LED MODULE



Height: 150 mm Stroke: 18 mm Depth: 40 mm

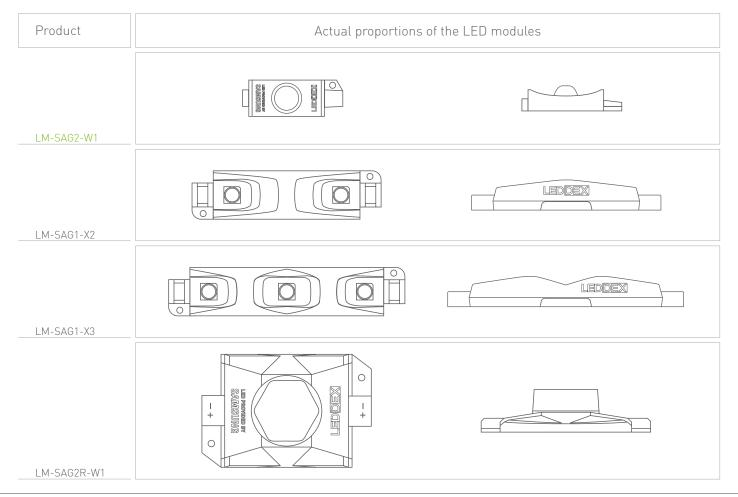
Brightness: ~4700 lx Typeface: Arial



Height: 350 mm Stroke: 100 mm Depth: 70 mm Brightness: ~1750 lx Typeface: Arial Black

#### SIZE COMPARISON

PREMIUM SERIES LED MODULES

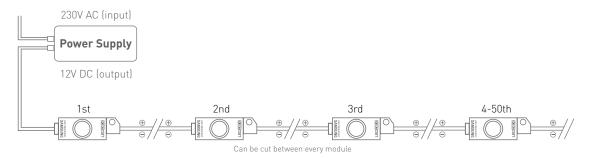




## CONNECTION IN SERIES AND PARALLEL

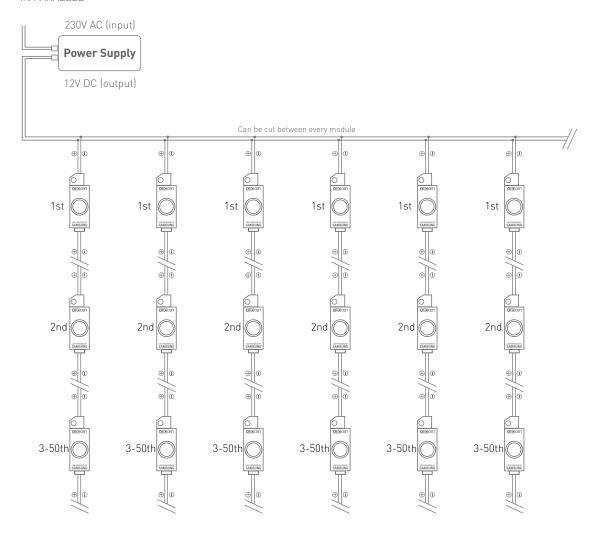
#### CONNECTION

IN SERIES



#### CONNECTION

IN PARALLEL





## POWER SUPPLIES AND PACKAGING

#### **POWER SUPPLIES**

MAX. NO. OF MODULES PER POWER SUPPLY

Product	LPS-12V18W Power: 18W	LPS-12V60W Power: 60W	LPS-12V100W Power: 102W
LM-SAG2-W1 (0.6W per pc.)	25	84	142
LM-SAG1-X2 (0.48W per pc.)	31	103	175
LM-SAG1-X3 (0.72W per pc.)	21	69	117
LM-SAG2R-W1 (1.44W per pc.)	10	35	59

#### **PACKAGING**

NO. OF MODULES PER PACKAGE

Product	Plastic bag	Inner carton	Outer carton
LM-SAG2-W1	50	200	2400
LM-SAG1-X2	30	210	1680
LM-SAG1-X3	30	210	1680
LM-SAG2R-W1	20	100	500