

ATTENTION OBSERVE PRECAUTIONS FOR HANDLING ELECTROSTATIC DISCHARGE SENSITIVE DEVICES

Features

- 1.6mmX1.6mm SMT LED, 0.7mm thickness.
- Low power consumption.
- Can produce any color in visible spectrum, including white light.
- Package : 2000pcs / reel.
- Moisture sensitivity level : level 3.
- RoHS compliant.

1.6x1.6mm FULL-COLOR SURFACE MOUNT LED

Part Number: KPTF-1616RGBC-13

Hyper Red Green Blue

Description

The Hyper Red device is based on light emitting diode chip made from AlGaInP.

The Green source color devices are made with InGaN Light Emitting Diode.

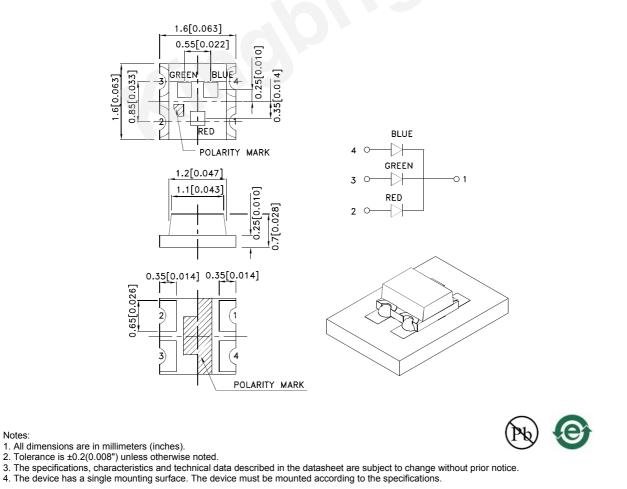
The Blue source color devices are made with InGaN Light Emitting Diode.

Static electricity and surge damage the LEDS.

It is recommended to use a wrist band or anti-electrostatic glove when handling the LEDs.

All devices, equipment and machinery must be electrically grounded.

Package Dimensions



SPEC NO: DSAM4764 APPROVED: WYNEC REV NO: V.3B CHECKED: Allen Liu DATE: NOV/19/2013 DRAWN: D.N.Huang PAGE: 1 OF 7 ERP: 1203013240

Salastian Cuida

Part No.	Dice	Lens Type	lv (mcd) [2] @ 20mA		Viewing Angle [1]
			Min.	Тур.	201/2
KPTF-1616RGBC-13	Hyper Red (AlGaInP)		200	360	120°
	Green (InGaN)	Water Clear	500	750	
	Blue (InGaN)		80	140	

Notes:

1. θ 1/2 is the angle from optical centerline where the luminous intensity is 1/2 of the optical peak value.

2. Luminous intensity/ luminous Flux: +/-15%.

3. Luminous intensity value is traceable to the CIE127-2007 compliant national standards.

Symbol	Parameter	Device Typ.		Max.	Units	Test Conditions	
λpeak	Peak Wavelength	Hyper Red Green Blue	640 520 465		nm	IF=20mA	
λD [1]	Dominant Wavelength	Hyper Red Green Blue	625 525 470		nm	IF=20mA	
Δλ1/2	Spectral Line Half-width	Hyper Red Green Blue	25 35 22	5	nm	l⊧=20mA	
С	Capacitance	Hyper Red Green Blue	27 100 100		pF	VF=0V;f=1MHz	
VF [2]	Forward Voltage	Hyper Red Green Blue	2.2 3.2 3.3	2.8 4 4	V	I⊧=20mA	
lr	Reverse Current	Hyper Red Green Blue		10 50 50	uA	Vr=5V	

Electrical / Optical Characteristics at TA=25°C

Notes:

1.Wavelength: +/-1nm. 2. Forward Voltage: +/-0.1V.

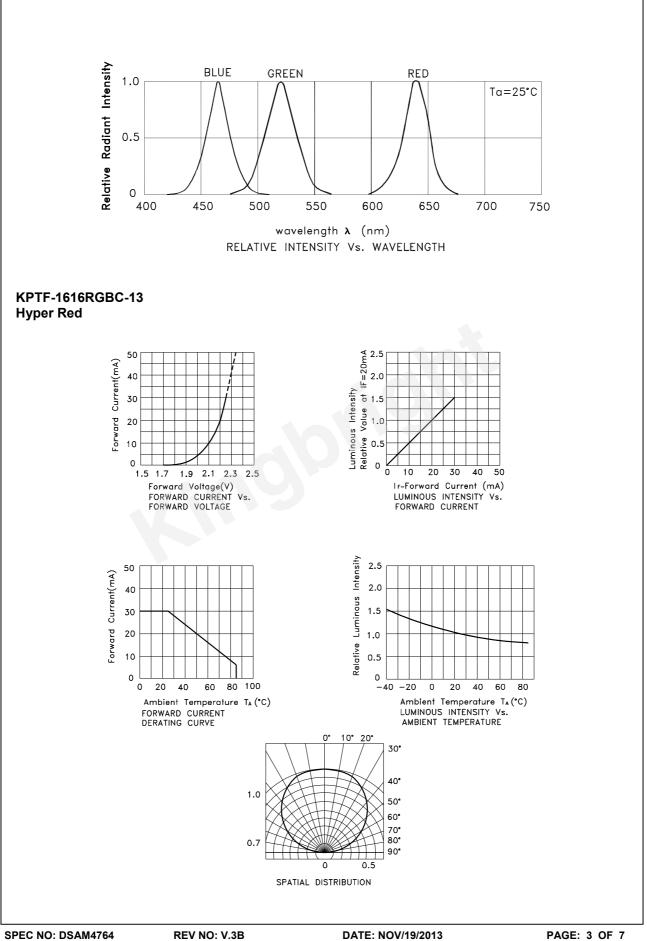
3. Wavelength value is traceable to the CIE127-2007 compliant national standards.

Absolute Maximum Ratings at TA=25°C

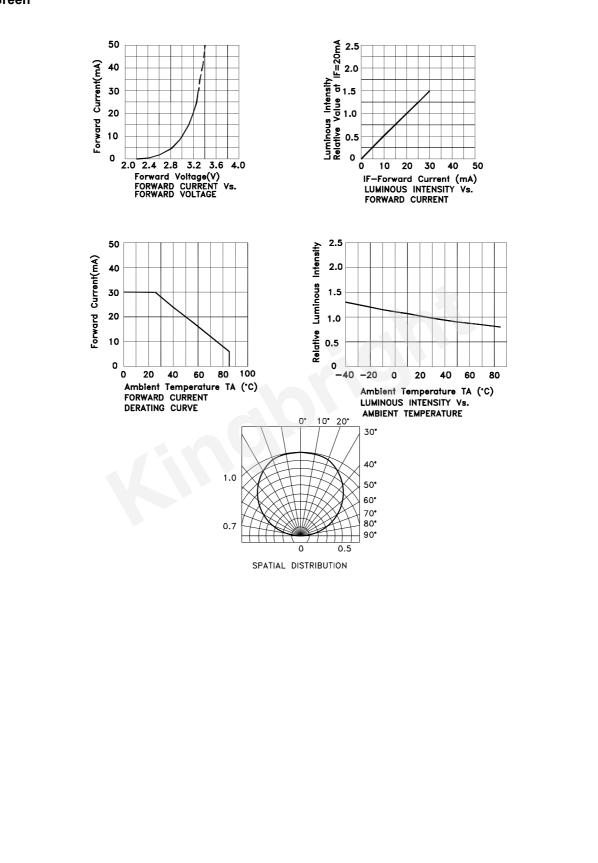
Parameter	Hyper Red	Green	Blue	Units		
Power dissipation	84	120	120	mW		
DC Forward Current	30	30	30	mA		
Peak Forward Current [1]	150	100	100	mA		
Reverse Voltage		V				
Operating Temperature	-40°C To +85°C					
Storage Temperature	-40°C To +85°C					

Notes:

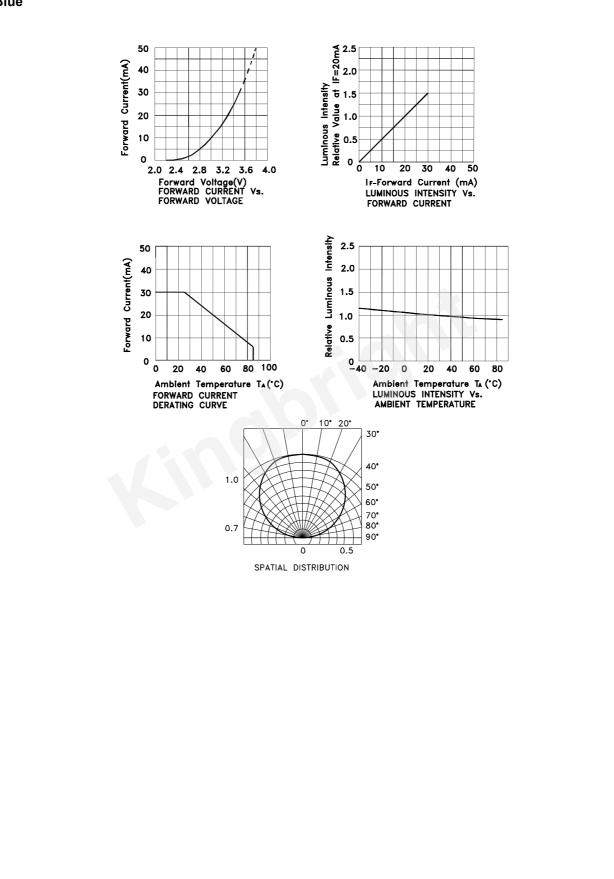
1. 1/10 Duty Cycle, 0.1ms Pulse Width.







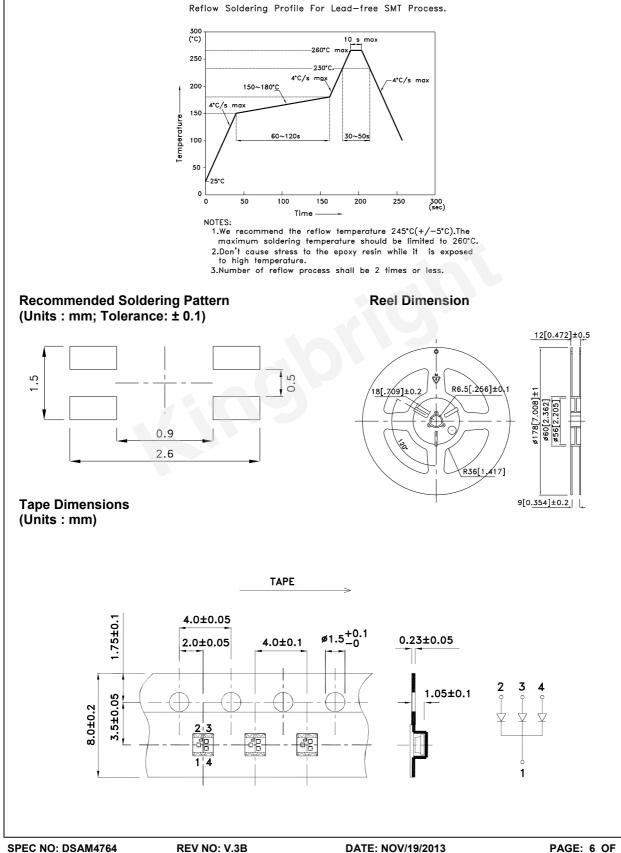
Blue



KPTF-1616RGBC-13

Reflow soldering is recommended and the soldering profile is shown below. Other soldering methods are not recommended as they might cause damage to the product.

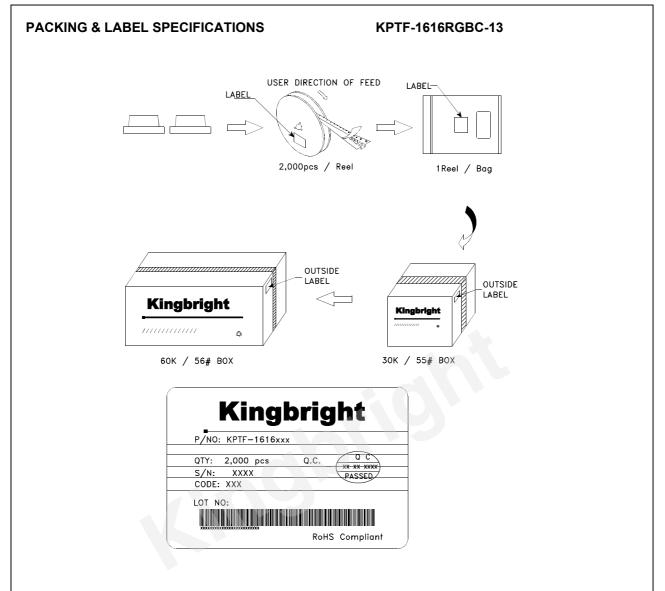
Reflow Soldering Profile For Lead-free SMT Process.



CHECKED: Allen Liu

DRAWN: D.N.Huang

PAGE: 6 OF 7 ERP: 1203013240



Terms and conditions for the usage of this document

- 1. The information included in this document reflects representative usage scenarios and is intended for technical reference only.
- 2. The part number, type, and specifications mentioned in this document are subject to future change and improvement without notice. Before production usage customer should refer to the latest datasheet for the updated specifications.
- 3. When using the products referenced in this document, please make sure the product is being operated within the environmental and electrical limits specified in the datasheet. If customer usage exceeds the specified limits, Kingbright will not be responsible for any subsequent issues.
- 4. The information in this document applies to typical usage in consumer electronics applications. If customer's application has special reliability requirements or have life-threatening liabilities, such as automotive or medical usage, please consult with Kingbright representative for further assistance.
- 5. The contents and information of this document may not be reproduced or re-transmitted without permission by Kingbright.
- 6.All design applications should refer to Kingbright application notes available at http://www.kingbright.com/application_notes