

0.65x0.65mm FULL-COLOR SURFACE MOUNT **LED**

PRELIMINARY SPEC



ATTENTION OBSERVE PRECAUTIONS FOR HANDLING **ELECTROSTATIC** DISCHARGE

SENSITIVE **DEVICES**

Part Number: KPGF-0606GBRC-120

Green Blue Hyper Red



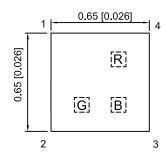
Features

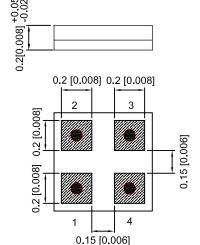
- 0.65mmX0.65mm SMD LED, 0.2mm thickness.
- Low power consumption.
- Can produce any color in visible spectrum.
- Package: 4000pcs / reel.
- Moisture sensitivity level : level 3.
- Low current IF=5mA operating.
- RoHS compliant.

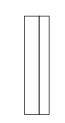
Descriptions

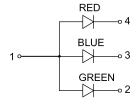
- The Green source color devices are made with InGaN on SiC substrate Light Emitting Diode.
- The Blue source color devices are made with InGaN on SiC substrate Light Emitting Diode.
- The Hyper Red source color devices are made with AlGaInP on GaAs substrate Light Emitting Diode.
- Electrostatic discharge and power surge could damage
- It is recommended to use a wrist band or antielectrostatic glove when handling the LEDs.
- All devices, equipments and machineries must be electrically grounded.

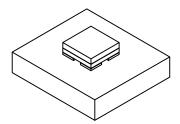
Package Dimensions











- 1. All dimensions are in millimeters (inches).
- 2. Tolerance is ±0.1(0.004") unless otherwise noted.
- 3. The specifications, characteristics and technical data described in the datasheet are subject to change without prior notice.

 4. The device has a single mounting surface. The device must be mounted according to the specifications.

SPEC NO: DSAO2565 **REV NO: V.1B** DATE: AUG/31/2015 PAGE: 1 OF 6 **APPROVED: Wynec CHECKED: Allen Liu** DRAWN: L.Q.Xie ERP: 1203015078

Selection Guide

Part No.	Emitting Color (Material)	Lens Type	Iv (mcd) [2] @ 5mA		Viewing Angle [1]
			Min.	Тур.	201/2
KPGF-0606GBRC-120	Green (InGaN)		30	90	145°
	Blue (InGaN)	Water Clear	5	20	140°
	Hyper Red (AlGaInP)		10	30	130°

- 1. θ 1 / 2 is the angle from optical centerline where the luminous intensity is 1 / 2 of the optical peak value.
- Luminous intensity / luminous Flux: + / -15%.
 Luminous intensity value is traceable to the CIE127-2007 compliant national standards.

Electrical / Optical Characteristics at TA=25°C

Symbol	Parameter	Emitting Color	Тур.	Max.	Units	Test Conditions
λpeak	Peak Wavelength	Green Blue Hyper Red	518 461 632		nm	Ir=5mA
λD [1]	Dominant Wavelength	Green Blue Hyper Red	527 467 624		nm	Ir=5mA
Δλ1/2	Spectral Line Half-width	Green Blue Hyper Red	35 22 20		nm	Ir=5mA
VF [2]	Forward Voltage	Green Blue Hyper Red	3 2.9 1.95	3.2 3.1 2.3	٧	Ir=5mA
С	Capacitance	Green Blue Hyper Red	100 110 25		pF	VF=0V;f=1MHz
lR	Reverse Current	Green Blue Hyper Red		50 50 10	uA	V _R =5V

Notes:

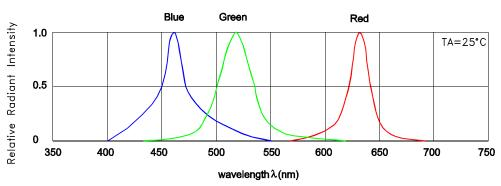
- 1. Wavelength: + / -1nm.
- 2. Forward Voltage: + / -0.1V.
- 3. Wavelength value is traceable to the CIE127-2007 compliant national standards.
- 4. Excess driving current and / or operating temperature higher than recommended conditions may result in severe light degradation or

Absolute Maximum Ratings at TA=25°C

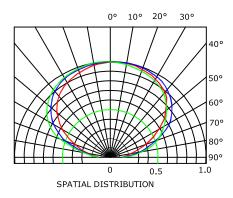
Parameter	Green	Blue	Hyper Red	Units			
Power dissipation [1]		mW					
DC Forward Current [2]	10	10	10	mA			
Peak Forward Current [3]	50	50	50	mA			
Electrostatic Discharge Threshold (HBM)	1000	1000	3000	V			
Reverse Voltage	erse Voltage 5						
Operating Temperature	-40°C To +85°C						
Storage Temperature	-40°C To +100°C						

- 1. Within 35mW when multiple chips are lightened
- 2. The maximum ratings are valid for the case of lighting a single chip When two chips are lit at the same time, each chip should be driven at a current lower than 50% of the absolute maximum ratings When three chips are lit at the same time, each chip should be driven at a current lower than 30% of the absolute maximum ratings 3. Duty Cycle 1 / 20, Pulse Width=1ms.

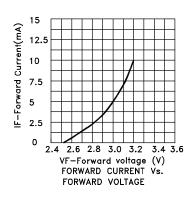
SPEC NO: DSAO2565 **REV NO: V.1B DATE: AUG/31/2015** PAGE: 2 OF 6 APPROVED: Wynec **CHECKED: Allen Liu** DRAWN: L.Q.Xie ERP: 1203015078

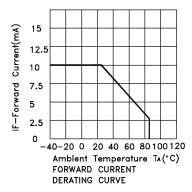


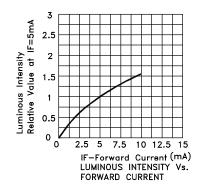
Relative Intensity Vs. Wavelength

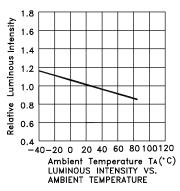


KPGF-0606GBRC-120 Green



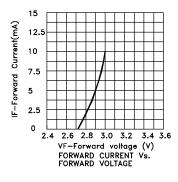


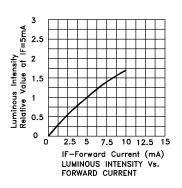


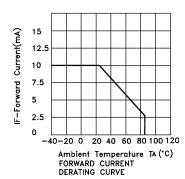


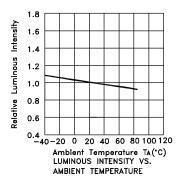
SPEC NO: DSAO2565 REV NO: V.1B DATE: AUG/31/2015 PAGE: 3 OF 6
APPROVED: Wynec CHECKED: Allen Liu DRAWN: L.Q.Xie ERP: 1203015078

Blue

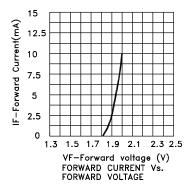


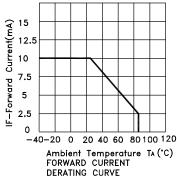


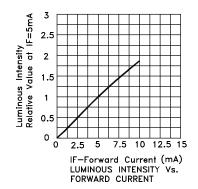


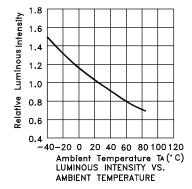


Hyper Red









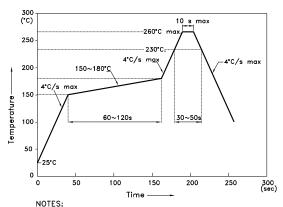
 SPEC NO: DSAO2565
 REV NO: V.1B
 DATE: AUG/31/2015
 PAGE: 4 OF 6

 APPROVED: Wynec
 CHECKED: Allen Liu
 DRAWN: L.Q.Xie
 ERP: 1203015078

KPGF-0606GBRC-120

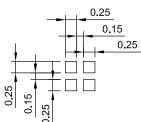
Reflow soldering is recommended and the soldering profile is shown below. Other soldering methods are not recommended as they might cause damage to the product.

Reflow Soldering Profile For Lead-free SMT Process.

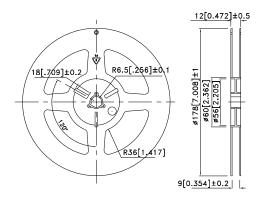


- NOTES: 1.We recommend the reflow temperature 245°C(+/-5°C).The maximum soldering temperature should be limited to 260°C. 2.Don't cause stress to the epoxy resin while it is exposed to high temperature.
- 3. Number of reflow process shall be 2 times or less.

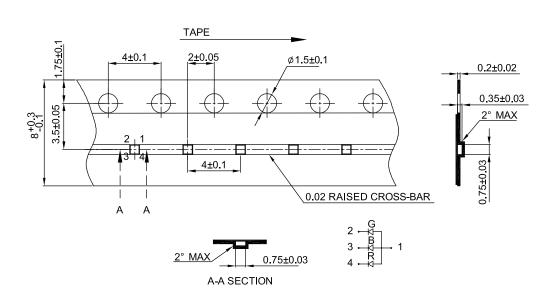
Recommended Soldering Pattern (Units: mm; Tolerance: ± 0.1)



Reel Dimension



Tape Dimensions (Units: mm)



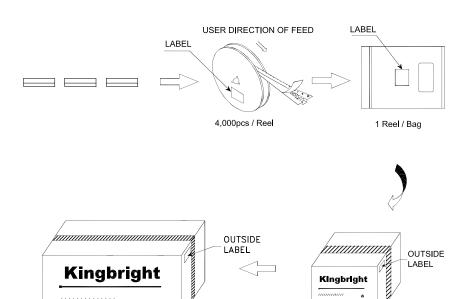
SPEC NO: DSAO2565 **REV NO: V.1B DATE: AUG/31/2015** PAGE: 5 OF 6 **APPROVED: Wynec CHECKED: Allen Liu** DRAWN: L.Q.Xie ERP: 1203015078



PACKING & LABEL SPECIFICATIONS

KPGF-0606GBRC-120

60K / 55# Box





Terms and conditions for the usage of this document

120K / 56# BOX

- 1. The information included in this document reflects representative usage scenarios and is intended for technical reference only.
- 2. The part number, type, and specifications mentioned in this document are subject to future change and improvement without notice. Before production usage customer should refer to the latest datasheet for the updated specifications.
- 3. When using the products referenced in this document, please make sure the product is being operated within the environmental and electrical limits specified in the datasheet. If customer usage exceeds the specified limits, Kingbright will not be responsible for any subsequent issues.
- 4. The information in this document applies to typical usage in consumer electronics applications. If customer's application has special reliability requirements or have life-threatening liabilities, such as automotive or medical usage, please consult with Kingbright representative for further assistance.
- 5. The contents and information of this document may not be reproduced or re-transmitted without permission by Kingbright.
- 6. All design applications should refer to Kingbright application notes available at http://www.kingbright.com/application notes

 SPEC NO: DSAO2565
 REV NO: V.1B
 DATE: AUG/31/2015
 PAGE: 6 OF 6

 APPROVED: Wynec
 CHECKED: Allen Liu
 DRAWN: L.Q.Xie
 ERP: 1203015078