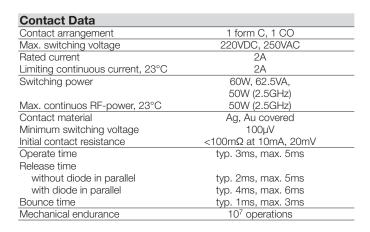


HF3 Relay

- **Y-Design**
- **■** Frequency range DC to 3GHz
- Impedance 50Ω or 75Ω
- Small dimensions (14.6x7.2x10mm)
- 1 form C contact (1 changeover contact)
- **■** Immersion cleanable
- Low power consumption (≤140mW)

Typical applications

Cable modems and linecards/ CATV, Tabs, measurement and test equipment ATE, satellite / audio / video tuners, wireless base stations and antennas, switching boards



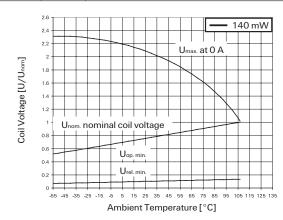
Coil Data	
Coil voltage range	3 to 24VDC

Coil ver	sions, mor	nostable				
Coil	Rated	Operate	Limiting	Release	Coil	Rated coil
code	voltage	voltage	voltage	voltage	resistance	power
	VDC	VDC	VDC	VDC	Ω±10%	mW
50Ω ver	sion, mon	ostable, 1	coil			
51	3	2.25	6.50	0.30	64	140
52	4.5	3.38	9.80	0.45	145	140
53	5	3.75	10.90	0.50	178	140
54	6	4.50	13.00	0.60	257	140
55	9	6.75	19.60	0.90	574	140
56	12	9.00	26.10	1.20	1028	140
57	24	18.00	52.30	2.40	4114	140
75Ω ver	sion, mon	ostable, 1	coil			
01	3	2.25	6.50	0.30	64	140
02	4.5	3.38	9.80	0.45	145	140
03	5	3.75	10.90	0.50	178	140
04	6	4.50	13.00	0.60	257	140
05	9	6.75	19.60	0.90	574	140
06	12	9.00	26.10	1.20	1028	140
07	24	18.00	52.30	2.40	4114	140

All figures are given for coil without pre-energization, at ambient temperature +23°C.



Coil Data (continued)



Coil versions, bistable

Coil	Rated	Set	Limiting	Reset	Coil	Rated coil
code	voltage	voltage	voltage	voltage	resistance	power
	VDČ	VDČ	VDČ	VDČ	Ω±10%	mW
50Ω ver	sion, bista	ble, 1 coil				
71	3	2.25	9.20	-2.25	128	70
72	4.5	3.38	13.85	-3.38	289	70
73	5	3.75	15.30	-3.75	357	70
74	6	4.50	18.50	-4.50	514	70
75	9	6.75	27.70	-6.75	1157	70
76	12	9.00	37.00	-9.00	2057	70
77	24	18.00	74.00	-18.00	8228	70
50Ω ver	sion, bista	ble, 2 coils	S			
91	3	2.25	6.50	2.25	64	140
92	4.5	3.38	9.80	3.38	145	140
93	5	3.75	10.90	3.75	178	140
94	6	4.50	13.00	4.50	257	140
95	9	6.75	19.60	6.75	574	140
96	12	9.00	26.10	9.00	1028	140
97	24	18.00	52.30	18.00	4114	140

All figures are given for coil without pre-energization, at ambient temperature +23°C.

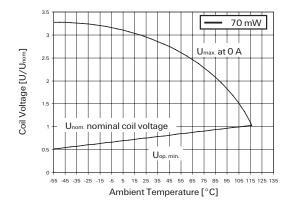






Coil Data (continued)							
Coil versions, bistable							
Coil	Rated	Set	Limiting	Reset	Coil	Rated coil	
code	voltage	voltage	voltage	voltage	resistance	power	
	VDC	VDC	VDC	VDC	Ω±10%	mW	
75Ω ver	sion, bista	ble, 1 coil					
21	3	2.25	9.20	-2.25	128	70	
22	4.5	3.38	13.85	-3.38	289	70	
23	5	3.75	15.30	-3.75	357	70	
24	6	4.50	18.50	-4.50	514	70	
25	9	6.75	27.70	-6.75	1157	70	
26	12	9.00	37.00	-9.00	2057	70	
27	24	18.00	74.00	-18.00	8228	70	
75Ω ver	75Ω version, bistable, 2 coils						
41	3	2.25	6.50	2.25	64	140	
42	4.5	3.38	9.80	3.38	145	140	
43	5	3.75	10.90	3.75	178	140	
44	6	4.50	13.00	4.50	257	140	
45	9	6.75	19.60	6.75	574	140	
46	12	9.00	26.10	9.00	1028	140	
47	24	18.00	52.30	18.00	4114	140	

All figures are given for coil without pre-energization, at ambient temperature +23°C.



Insulation Data	50Ω version	75Ω version	
Initial dielectric strength			
between open contacts	600'	V_{rms}	
between contact and coil	1000V _{rms}		
Initial surge withstand voltage			
between open contacts	100	VOC	
between contact and coil	150	VOC	

RF Data		
Isolation		
at 100MHz/900MHz	-80dB/-72dB	-80dB/-72dB
at 3GHz	-45dB	-40dB
Insertion loss		
at 100MHz/900MHz	-0.03dB/-0.12dB	-0.03dB/-0.12dB
at 3GHz	-0.35dB	-0.40dB
Voltage standing wave ratio (VSWR)		
at 100MHz/900MHz/3GHz	1.05/1.20/1.20	1.05/1.20/1.40

Other Data

Material compliance: EU RoHS/ELV, China RoHS, REACH, Halogen content refer to the Product Compliance Support Center at www.te.com/customersupport/rohssupportcenter

Ambient temperature -55°C to +85°C
Thermal resistance <165K/W
Category of environmental protection
IEC 61810 RT III - wash tight

Degree of protection, IEC 60529 IP 67, immersion cleanable Vibration resistance (functional) 35g, 10 to 1000Hz Shock resistance (functional), half sinus 11ms 50g Shock resistance (destructive), half sinus 0.5ms 150g

Terminal type SMT
Weight max. 2.5g
Resistance to soldering heat SMT

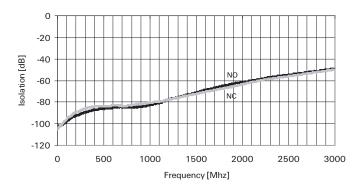
IEC 60068-2-58 265°C/10s

Moisture sensitive level, JEDEC J-Std-020D MSL3

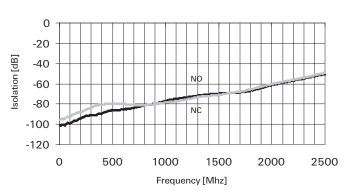
Ultrasonic cleaning not recommended

Packaging/unit reel/400 pcs., box/400 or 2000 pcs.

Typical RF performance, 50Ω version



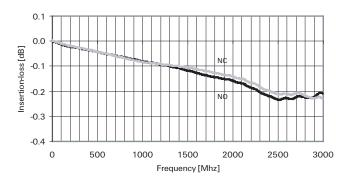
Typical RF performance, 75Ω version

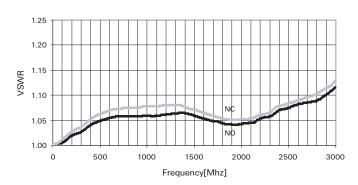




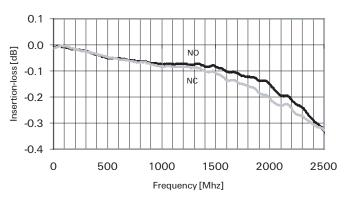


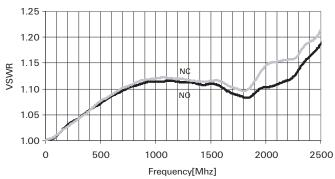
Typical RF performance, 50Ω version (continued)





Typical RF performance, 75Ω version (continued)

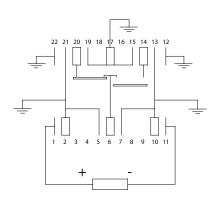




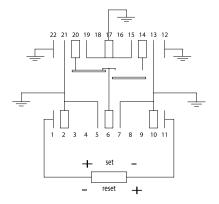
Terminal assignment

TOP view on component side of PCB

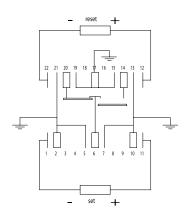




Bistable, 1 coil



Bistable, 2 coils



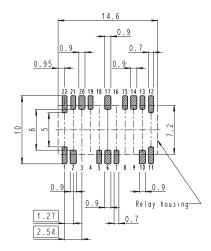
Contacts are shown in reset condition. Contact position might change during transportation and must be reset before use.



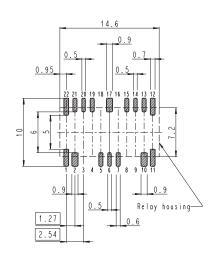
PCB layout

TOP view on component side of PCB

50Ω version



75Ω version

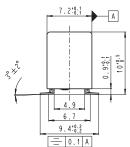


Dimensions

 50Ω version



Coplanarity ≤ 0 , 10mm



3.81:8: 2.54:8:1 _0.4 0.8 AXICOM swiss HF3 XX P NNNN zzV DC YYWW

1.27:8:1

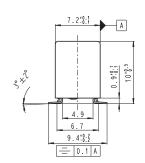
5.08:8:1 5.08:8:1


0.95 6.35:0:15 6.35:0:15



 75Ω version

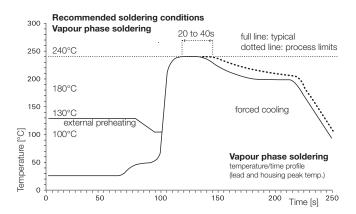
Coplanarity ≤ 0.10 mm



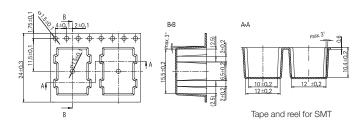




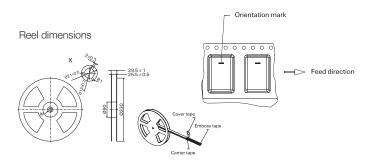
Processing



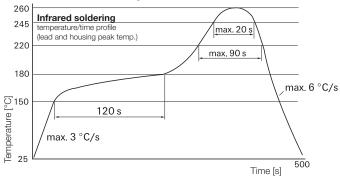
Packing



Recommended reflow soldering profile 250 Infrared soldering 245 temperature/time profile (lead and housing peak temp.) max. 20 ş 220 max. 60 s 180 max. 6 °C/s Temperature [°C] 60 s max. 3 °C/s 250 Time [s]



Resistance to soldering heat







Product code structure

Typical product code | HF3 | 53

Гуре

HF3 Signal Relays HF3 Series

1 form C, 1 CO

Coil

Coil code: please refer to coil versions table

Performance type

5x 50Ω version, monostable 1coil0x 75Ω version, monostable 1coil7x 50Ω version, bistable 1coil2x 75Ω version, bistable 1coil9x 50Ω version, bistable 2coils4x 75Ω version, bistable 2coils

Product code	Arrangement	Version	Coil	Coil type	Part number
HF3 51	1 form C (1 CO)	50ohm	3VDC	Monostable	1462051-1
HF3 52			4.5VDC		1-1462051-6
HF3 53			5VDC		1462051-2
HF3 54			6VDC		1-1462051-7
HF3 55			9VDC		1462051-3
HF3 56			12VDC		1462051-4
HF3 57			24VDC		1462051-5
HF3 71	1 form C (1 CO)	50ohm	3VDC	Bistable 1 coil	1462051-6
HF3 72			4.5VDC		1-1462051-8
HF3 73			5VDC		1462051-7
HF3 76			12VDC		1462051-9
HF3 91	1 form C (1 CO)	50ohm	3VDC	Bistable 2 coils	1-1462051-1
HF3 92			4.5VDC		2-1462051-0
HF3 93			5VDC		1-1462051-2
HF3 95			9VDC		1-1462051-3
HF3 96			12VDC		1-1462051-4
HF3 97			24VDC		1-1462051-5
HF3 01	1 form C (1 CO)	75ohm	3VDC	Monostable	1462050-1
HF3 02			4.5VDC		1-1462050-6
HF3 03			5VDC		1462050-2
HF3 06			12VDC		1462050-4
HF3 07			24VDC		1462050-5
HF3 21	1 form C (1 CO)	75ohm	3VDC	Bistable 1 coil	1462050-6
HF3 23			5VDC		1462050-7
HF3 26			12VDC		1462050-9
HF3 41	1 form C (1 CO)	75ohm	3VDC	Bistable 2 coils	1-1462050-1
HF3 43			5VDC		1-1462050-2
HF3 46			12VDC		1-1462050-4
HF3 47			24VDC		1-1462050-5

This list represents the most common types and does not show all variants covered by this data sheet. Other types on request