

Flush pull handles (snap-in assembly)

PA

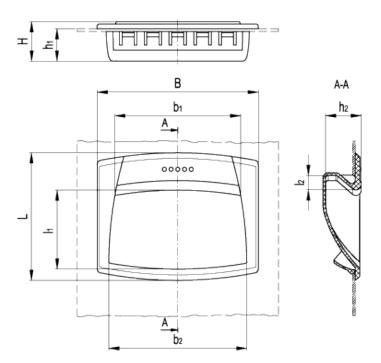
80°

0°











technical informations Standard executions

EPR-PF: glass-fibre reinforced polyamide based (PA) technopolymer, grey-black colour, matte finish.

EPR-PF-CLEAN: glass-fibre reinforced polyamide based (PA) technopolymer, RAL 9002 white colour, matte finish. EPR-PF-AE-VO:glass-fibre reinforced polyamide based (PA) technopolymer certified self-extinguishing UL-94 VO, grey-black colour, matte finish.

Resistant to solvents, oils, greases and other chemical agents.

Assembly

Snap-in assembly (see Assembly Instructions).

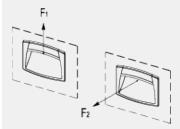
Ergonomy and design

A modern design thanks to the compact shape. The internal profile of the cavity offers a safe, comfortable and ergonomic grip. EPR-PF CLEAN is particularly suitable for application medical and hospital equipment and for food processing machines.

Technical data

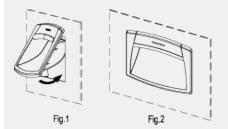
The "V0" certification in accordance with UL-94 V (Underwriters Laboratories) indicates that on a plastic test sample with specific shape and dimensions, in the vertical position, the flame is extinguished within 10 seconds, without generating any incandescent drops.

The lifting (F1) and pull out (F2) resistance values reported in the table are the result of tests carried out in laboratory with handles assembled on strengthened metal sheet panels with thickness = 1.5 mm (strengthened for test purposes).



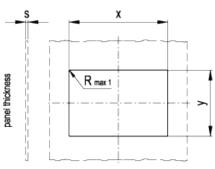
Assembly instructions

- 1) Drill the handle housing according to the template dimensions reported in the table.
- 2) Remove all drilling burrs before fitting the handle.
- 3) Fit the upper part of the handle into the housing (Fig. 1).
- 4) Press onto the lower part until the handle is completely inserted (Fig. 2).



Standard Elements		Main dimensions							F ₁	F ₂	Weight		
Code	Description	В	L	Н	h ₁	h ₂	b ₁	b ₂	I ₁	I ₂	[N]	[N]	g
261051-C1	EPR.90-PF-C1	90	50	19	17	17.5	76	79	28	7	1800	500	20
261111-C1	EPR.120-PF-C1	120	95	28.5	24	26.5	94	103	58	11	1000	250	58
151001	EPR.90-PF-CLEAN	90	50	19	17	17.5	76	79	28	7	1800	500	20
151011	EPR.120-PF-CLEAN	120	95	28.5	24	26.5	94	103	58	11	1000	250	58
150611-C1	EPR.90-PF-AE-V0-C1	90	50	19	17	17.5	76	79	28	7	1800	500	20
150651-C1	EPR.120-PF-AE-VO-C1	120	95	28.5	24	26.5	94	103	58	11	1000	250	58

Drilling template (remove all drilling burrs before fitting the handle)



EPR.90-PF			EPR.120-PF					
panel thickness s	×	У	panel thickness s	х	У			
0.7	85 ^{+0.2}	34.9 ^{±0.1}	0.7	107.5 ^{+0.2}	70.6 ^{±0.1}			
1	85+0.2	35.1 ^{±0.1}	1	107.5 ^{+0.2}	70.9 ^{±0.1}			
1.5	85 ^{+0.2}	36.1 ^{±0.1}	1.5	107.5 ^{+0.2}	71.3 ^{±0.1}			
2	85 ^{+0.2}	36.1 ^{±0.1}	2	107.5 ^{+0.2}	71.6 ^{±0.1}			
2.2	85 ^{+0.2}	36.1 ^{±0.1}	2.2	107.5 ^{+0.2}	71.6 ^{±0.1}			

This product had the following design awards:





ELESA and GANTER models all rights reserved in accordance with the law. Always mention the source when reproducing our drawings.

STANDARD MACHINE ELEMENTS WORLDWIDE