1. Scope of Application

These specifications apply to chip type LED lamp, CITILED, model CL-270S-HB8-SD-TS.

2. Part code

Reference

CL-270S-HB8-SD-TS

Series -

270S: Mono-color

Ultra small,thin,sideways light emission type

Lighting color _

HB8: High brightness blue

Diffusion -

SD: Diffused

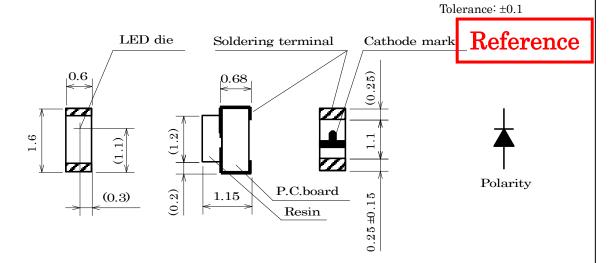
Shipping mode -

Non-coded: Bulk TS: Taping (standard)

			Approved	Checked	Drawn	Symbol	CITILED
						Name	CL-270S-HB8
						Drawing No	
Mark	Date	Description Appro.	CITIZEN ELECTRONICS CO.,LTD.				

Unit: mm

3. Outline drawing



4. Performance

(1) Absolute Maximum Rating

(Ta=25°C)

Parameter	Symbol	Rating Value	Unit
Power Dissipation	Pd	76	mW
Forward Current	I_{F}	20	mA
Forward Pulse Current *	${ m I}_{ m FP}$	100 *	mA
Reverse Voltage	V_{R}	4	V
Operating Temperature	Top	-25 ~ +80	$^{\circ}\mathrm{C}$
Storage Temperature	Tst	-30 ~ +85	$^{\circ}\mathrm{C}$

^{*} Duty ≤ 1/10, Pulse width ≤0.1 msec

(2) Electro-optical Characteristic

(Ta=25°C)

Parameter	Symbol	Condition	MIN	TYP	MAX	Unit
Forward Voltage	V_{F}	I _F =5mA	_	2.9	3.24	V
Reverse Current	I_R	$V_R=4V$	_	_	2	μΑ
Luminous Intensity *	Iv	I _F =5mA	22.7	38	_	mcd
Dominant Wavelength	$\lambda_{ m d}$	I _F =5mA	_	470	_	nm

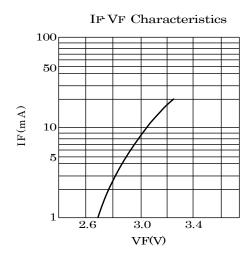
^{*} In accordance with NIST standard

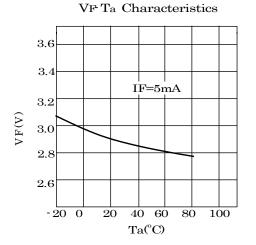
- Note 1) The tolerance of Forward Voltage measurement is $\pm 3\%$ at our tester.
- Note 2) The tolerance of Luminous Intensity measurement is $\pm 10\%$ at our tester.
- Note 3) The tolerance of Dominant Wavelength measurement is ± 2 nm at our tester.
- Note 4) For handling, please apply CMOS LSI or equivalent to prevent any electrostatic effect.

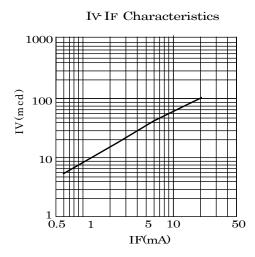
			Approved	Checked	Drawn	Symbol	CITILED
						Name	CL-270S-HB8
						Drawing No	
Mark	Date	Description Appro.	CITIZEN ELECTRONICS CO.,LTD.				

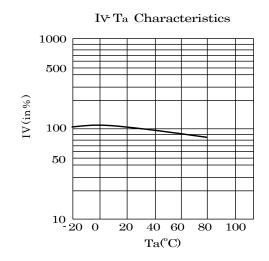
5. Characteristic

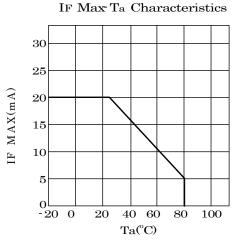
Reference

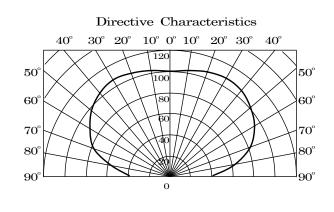












			Approved	Checked	Drawn	Symbol	CITILED
						Name	CL-270S-HB8
						Drawing No	
Mark	Date	Description Appro.	CITIZEN ELECTRONICS CO.,LTD.				

6. Reliability

Reference

(1) Details of the tests

Test Item	Test Condition				
Life Test in Continuous	$25\pm3^{\circ}\text{C}$, I _F = $20 \text{ mA} \times 500^{+24}_{-12} \text{ hours}$				
Operation	20±0 C, IF 20 MIT × 000 -12 Hours				
Low Temperature Storage	$^{+30}_{-5}$ °C × 500 $^{+24}_{-12}$ hours				
Test					
High Temperature Storage	85^{+5}_{-3} °C × 500^{+24}_{-12} hours				
Test					
Moisture-proof Test	60 ±2°C, 90 ±5%RH for 500 ⁺²⁴ ₋₁₂ hours				
Thermal Shock Test	-30°C × 30 minutes -85 °C × 30 minutes, 5-cycle				
Solder Heat Resistance	Recommended temperature profile (reflow soldering)				
	× 2, (2nd test must be started after the samples are				
Test	stabilized thermally.)				

(2) Judgment Criteria of Failure for Reliability Test

Measuring Item	Symbol	Measuring Condition	Judgement Criteria for Failure
Forward Voltage	V_{F}	I _F = 5 mA	>U×1.2
Reverse Current	I_{R}	$V_R=4 V$	>U×2
Luminous Intensity	Iv	I _F =5mA	<s×0.5< td=""></s×0.5<>

U means the upper limit of the specified characteristics. S means the initial value.

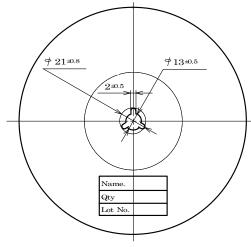
Note: Measurement shall be taken between 2 hours and 24 hours, having returned the test pieces to the normal ambient conditions after the completion of each test.

			Approved	Checked	Drawn	Symbol	CITILED
						Name	CL-270
						Drawing No	
Mark	Date	Description Appro.	CITIZEN ELECTRONICS CO.,LTD.				

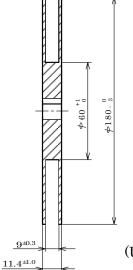
7. Taping Specifications (in accordance with JIS standard)

Reference



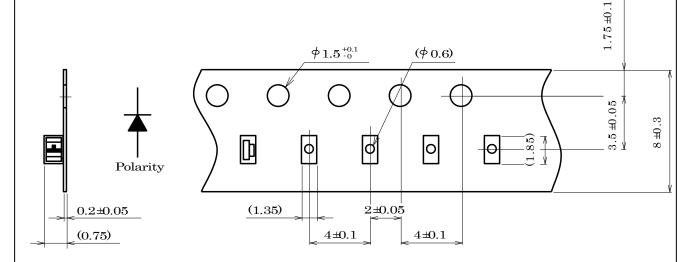


(2) Dimensions of Tape

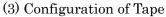


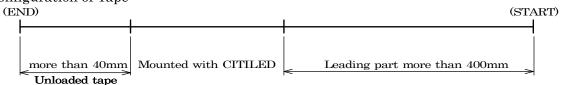
(Unit: mm)

(Unit: mm)



Progressive direction





(4) Quantity: 5,000pcs/reel

(Please note that the shipping quantity of this product may be less than 5000 pieces per reel (minimum quantity: 1000 pieces) depending on the shipping quantity, shipping delivery date and other conditions. However, in this case, we will announce to you in advance.)

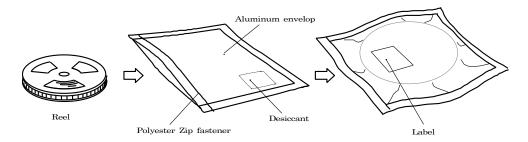
			Approved	Checked	Drawn	Symbol	CITILED
						Name	CL-270
						Drawing No	
Mark	Date	Description Appro.	CITIZEN ELECTRONICS CO.,LTD.				

8. Packing Specifications

Reference

8-1. Moisture-proof Packing

To prevent moisture absorption during transportation and storage, reels are packed in aluminum envelopes which contain a desiccant with a humidity indicator.



8-2. Storage

To prevent moisture absorption, it is strongly recommended that reels (in bulk or taped) should be stored in the dry box (or the desiccator) with a desiccant as the appropriate storage place. If not, the following is recommended.

Temperature: $5 \sim 30$ °C Humidity: 60%RH max.

The devices should be mounted as soon as possible after unpacking. If you store the unpacked reels, please store them in the dry box or seal them into the envelop again.

8-3. Baking

If the devices have been stored over 6 months or unpacked over 7 days, it should be baked under the following conditions.

Baking conditions: $60^{\circ}\text{C} \times 12 \text{ hours or more (reeled one)}$ $100^{\circ}\text{C} \times 45 \text{ minutes or more (loose one)}$

			Approved	Checked	Drawn	Symbol	CITILED
						Name	CL-270
						Drawing No	
Mark	Date	Description Appro	CITIZEN ELECTRONICS CO.,LTD.				

9. Precautions

9-1. Soldering

Reference

(1) Manual soldering

- 1) Solder of 96.5Sn 3Ag 0.5Cu is recommended.
- 2) Before soldering every time, make baking to units. By manual soldering, it is the possibility of crack due to the moisture absorption in the resin portion.
- 3) Use a soldering iron of 25W or smaller. Adjust the temperature of the soldering iron below 350°C.
- 4) Force or stress must not be applied to the resin portion while soldering.
- 5) Finish soldering within 3 seconds.
- 6) Handle the devices only after temperature is cooled down.

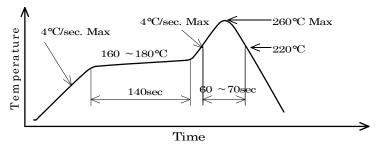
(2) Lead free soldering

1) Following soldering paste is recommended

Melting temperature: $216 \sim 220$ °C.

Composition: 96.5Sn 3Ag 0.5Cu

- 2) The temperature profile at the top surface of the parts is recommended as shown below.
- 3) It is requested that products should be handled after their temperature has dropped down to the normal room temperature.



			Approved	Checked	Drawn	Symbol	CITILED
						Name	CL-270
						Drawing No	
Mark	Date	Description Appro.	CITIZEN ELECTRONICS CO.,LTD.				

Reference

9-2. Washing

- (1) When washing after soldering is needed, following conditions are requested.
 - a) Washing solvent: Pure Water
 - b) Temperature, time: 50° C or less \times 30 seconds max.

or 30° C or less \times 3 minutes max.

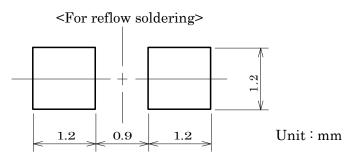
c) Ultrasonic washing: 300W or less

9-3. Other directions

- (1) It is requested to avoid any stress added to the resin portion while it is heated.
- (2) It is requested to avoid any friction by sharp metal nail etc. to the resin portion.

10. Designing precautions

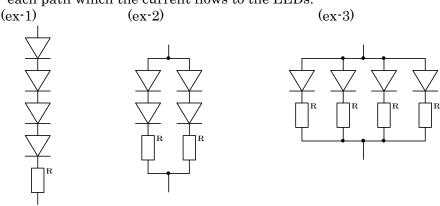
- (1) The current limiting resistor should be placed in the circuit so that is driven within its rating. Also avoid reverse voltage (over-current) applied instantaneously when ON or OFF.
- (2) When pulse driving current is applied, average current consumption should be within the rating. Also avoid reverse voltage applied when put off.
- (3) Recommended soldering pattern



The above dimensions are not the one which guarantee the performance of mountability.

The use of the above pattern is recommended to use after deep study at your site.

- (4) When assembling the circuit board into the finished products, care must be taken to avoid the component parts from touching other parts.
- (5) When using multiple LEDs, it is required to connect a current limiting resistor on each path which the current flows to the LEDs.



			Approved	Checked	Drawn	Symbol	CITILED
						Name	CL-270
						Drawing No	
Mark	Date	Description Appro.	CITIZEN ELECTRONICS CO.,LTD.				