## 1 SCOPE

This specification shall cover the characteristics of the dielectric antenna element with the type ANT1590-2540A.

## 2 PART NO.

PART NUMBER

ANT1590-2540A

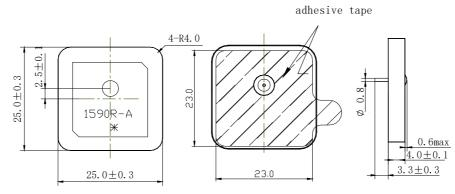
#### **3 OUTLINE DRAWING AND DIMENSIONS**

3.1 Appearance: No visible damage and dirt.

3.2 The products conform to the RoHS directive and national environment protection

law.

3.3 Dimensions



\*: EIAJ Monthly Code

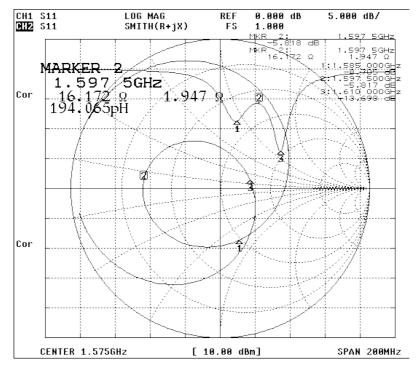
## **4 ELECTRICAL SPECIFICATIONS**

4.1 Performance Characteristics

Items	Content	
Nominal fragmanay MILT	1575~1608	
Nominal frequency MHz	(GPS: 1575, GLONASS: 1598~1608)	
Center frequency MHz	1597.5±3.0	
(without tape on $27 \times 27$ mm ground plane)		
Return Loss at 1585 MHz max dB	-7	
Return Loss at 1610 MHz max dB	-7	
Impedance Ω	50	
Polarization Model	RHCP	
permittivity	21	
Frequency Temperature Coefficient	20ppm/deg. °C max	



#### 4.2 Impedance Characteristic

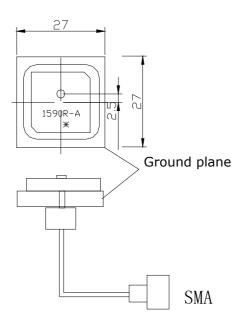


## **5 TEST**

5.1 Test Conditions

Parts shall be measured under a condition (Temp.: 20°C±15°C, Humidity : 65%±20% R.H.).

5.2 Test Jig



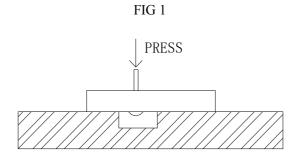
•

# SRPASSIVES

#### 6 ENVIRONMENTAL TEST

No.	Item	Test Condition	Remark
6.1	Humidity Test	The device is subjected to 90%~95% relative humidity $60^{\circ}C \pm 3^{\circ}C$ for 96h,then dry out at $25^{\circ}C \pm 5^{\circ}C$ and less than 65% relative humidity for 2h~4h. After dry out the device shall satisfy the specification in table 1.	It shall fulfill the specifications in Table 1.
6.2	High Temperature Exposure	The device shall satisfy the specification in table 1 after leaving at 105 °C for 96h, provided it would be measured after 2h~4h leaving in 25 °C $\pm 5$ °C and less than 65% relative humidity.	It shall fulfill the specifications in Table 1.
6.3	Low Temperature	The device shall satisfy the specification in table 1 after leaving at -40 °C for 96h, provided it would be measured after 2h~4h leaving in 25 °C $\pm$ 5 °C and less than 65% relative humidity.	It shall fulfill the specifications in Table 1.
6.4	Temperature Cycle	Subject the device to $-40 ^{\circ}\text{C}$ for 30 min. followed by a high temperature of 105 $^{\circ}\text{C}$ for 30 min cycling shall be repeated 5 times. At the room temperature for 1h prior to the measurement.	It shall fulfill the specifications in Table 1.
6.5	Vibration	Subject the device to vibration for 2h each in $x_y$ and z axis with the amplitude of 1.5mm, the frequency shall be varied uniformly between the limits of 10Hz~55Hz.	It shall fulfill the specifications in Table 1.
6.6	Soldering Test	Lead terminals are heated up to $350^{\circ}C \pm 10^{\circ}C$ for $5s \pm 0.5$ s with brand iron and then element shall be measured after being placed in natural conditions for 1 h. No visible damage and it shall fulfill the specifications in Table 1	It shall fulfill the specifications in Table 1.
6.7	Solder ability	Lead terminals are immersed in soldering bath of $260^{\circ}C \sim 290^{\circ}C$ for $3s \pm 0.5s$ . More than 95% of the terminal surface of the device shall be covered with fresh solder.	shall be at least
6.8	Terminal Pressure Strength	Force of 2kg is applied to each lead in axial direction for $10s \pm 1$ s (see drawing). No visible damage and it shall fulfill the specifications in Fig 1	Mechanical damage such as breaks shall not occur.

.



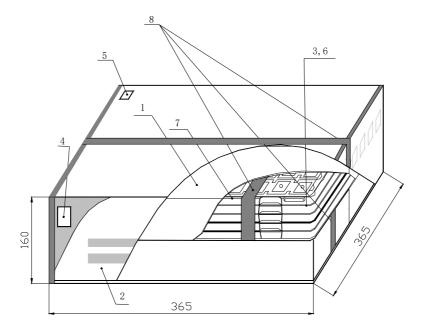
TADIE	1
IABLE	T

Item	Specification After Test (MHz)
Center Frequency change	$\pm 2.0$

## 7. PACKAGE

To protect the products in storage and transportation, it is necessary to pack them (outer and inner package) .On paper pack, the following requirements are requested. 7.1 Dimensions and Mark

At the end of package, the warning (moisture proof, upward put) should be stick to it.Dimensions and Mark (see below)



unit:mm

NO.	Name	Quantity
1	Inner Box	4
2	Package	1
3	Vacuum Bag	4
4	Certificate of approval	1
5	Label	5
6	Cushion	20
7	Package Base	24
8	Adhesive tape	3.5m

7.2 Section of package

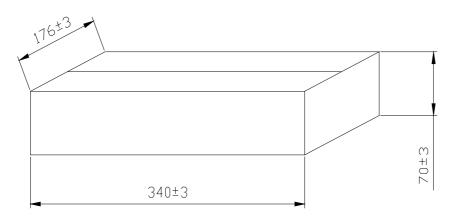
Package is made of corrugated paper with thickness of 0.8cm.Package has 4 inner boxes, each box has 1 vacuum bag.

7.3 Quantity of package

Per package base	50 elements	
Per vacuum bag	bag 5 package bases	
Per inner box	1 vacuum bag	
Per package	4 inner boxes	

 $(\,1000\ pieces\ of \quad elements \ )$ 

7.4 Inner box Dimensions



unit:mm

2011/2013/2015/2017		2010/2012/2014/2016	
MONTH	CODE	MONTH	CODE
JAN	А	JAN	Ν
FEB	В	FEB	Р
MAR	С	MAR	Q
APR	D	APR	R
MAY	Е	MAY	S
JUN	F	JUN	Т
JUL	G	JUL	U
AUG	Н	AUG	V
SEP	J	SEP	W
OCT	K	OCT	Х
NOV	L	NOV	Y
DEC	М	DEC	Z

#### 8. EIAJ Monthly Code

9. OTHER

9.1 Caution of use

9.1.1 Please don't apply excess mechanical stress to the component and terminals at soldering.

9.1.2 The component may be damaged when an excess stress will be applied.

9.1.3 This specification mentions the quality of the component as a single unit. Please insure the component is thoroughly evaluated in your application circuit.

9.2 Notice

9.2.1 Please return one of these specifications after your signature of acceptance.

9.2.2 When something gets doubtful with this specification, we shall jointly work to get an agreement