SIEMENS

Product data sheet 3RT1015-2HB41



CONTACTOR, AC-3 3 KW/400 V, 1 NO, DC 24V, 0.7...1.25*US, 3-POLE, SIZE S00, CAGE CLAMP CONNECTION

General technical data:			
product brand name		SIRIUS	
Size of the contactor		S00	
Protection class IP / on the front		IP20	
Degree of pollution		3	
Installation altitude / at a height over sea level / maximum	m	2,000	
Ambient temperature / during operating	°C	-25 +60	
Mechanical operating cycles as operating time			
of the contactor / typical		30,000,000	

Main circuit:			
Number of NC contacts / for main contacts		0	
Number of NO contacts / for main contacts		3	
Operating current			
• at AC-1 / at 400 V			
• at 40 °C ambient temperature / rated value	Α	18	
• at AC-3 / at 400 V / rated value	Α	7	
• at AC-4 / at 400 V / rated value	Α	6.5	
• with 1 current path / at DC-1			
• at 24 V / rated value	Α	15	
• at 110 V / rated value	Α	1.5	

• with 2 current paths in series / at DC-1		
• at 24 V / rated value	Α	15
• at 110 V / rated value	Α	8.4
• with 3 current paths in series / at DC-1		
• at 24 V / rated value	Α	15
• at 110 V / rated value	Α	15
• with 1 current path / at DC-3 / at DC-5		
• at 24 V / rated value	Α	15
• at 110 V / rated value	Α	0.1
• with 2 current paths in series / at DC-3 / at DC-5		
• at 24 V / rated value	Α	15
• at 110 V / rated value	Α	0.25
• with 3 current paths in series / at DC-3 / at DC-5		
• at 24 V / rated value	Α	15
• at 110 V / rated value	Α	15
Service power		
• at AC-2 / at 400 V / rated value	kW	3
• at AC-3 / at 400 V / rated value	kW	3
• at AC-4 / at 400 V / rated value	W	3,000
Control circuit:		
Voltage type / of control feed voltage		DC
Operating range factor control supply voltage rated value / of the magnet coil		
• for DC		0.85 1.1
Pull-in power / of the solenoid / for DC	W	2.3
Holding power / of the solenoid / for DC	W	2.3
Auxiliary circuit:		
Contact reliability / of the auxiliary contacts		1 faulty switching per 100 million (17 V, 1 mA)
Number of NC contacts / for auxiliary contacts / instantaneous switching		0
Number of NO contacts / for auxiliary contacts / instantaneous switching		1
Short-circuit:		
Design of the fuse link		
for short-circuit protection of the auxiliary switch / required		fuse gL/gG: 10 A
for short-circuit protection of the main circuit		
e with type of aggingment 1 / required		fuce at /aC: 25 A

• with type of assignment 1 / required

• at type of coordination 2 / required

fuse gL/gG: 35 A

fuse gL/gG: 20 A

Installation/mounting/dimensions:			
Mounting type		screw and snap-on mounting onto 35 mm standard mounting rail according to DIN EN 50022	
series installation		Yes	
Width	mm	45	
Height	mm	60	
Depth	mm	73	
Distance, to be maintained, to earthed part / sidewards	mm	6	

Connection type:		
Design of the electrical connection		
• for main current circuit	Cage Clamp terminals	
 for auxiliary and control current circuit 	Cage Clamp terminals	
Type of the connectable conductor cross-section		
• for main contacts		
• solid	2x (0.25 2.5 mm²)	
• finely stranded		
 with conductor end processing 	2x (0.25 1.5 mm²)	
 without conductor final cutting 	2x (0.25 2.5 mm²)	
• for AWG conductors / for main contacts	2x (24 14)	
for auxiliary contacts		
• solid	2x (0.25 2.5 mm²)	
• finely stranded		
 with conductor end processing 	2x (0.25 1.5 mm²)	
 without conductor final cutting 	2x (0.25 2.5 mm²)	
• for AWG conductors / for auxiliary contacts	2x (24 14)	

Certificates/approvals:

General Product Approval

Functional Safety / Safety of Machinery















Test Certificates



Special Test Certificate

Shipping Approval







GL







Shipping Approval

other

Confirmation

other

Environmental Confirmations

Further information:

Information- and Downloadcenter (Catalogs, Brochures,...)

http://www.siemens.com/industrial-controls/catalogs

Industry Mall (Online ordering system)

http://www.siemens.com/industrial-controls/mall

Cax online generator:

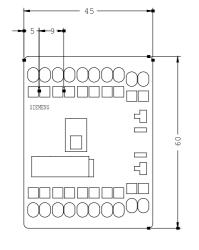
http://www.siemens.com/cax

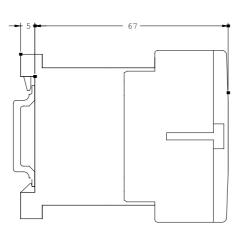
Service&Support (Manuals, Certificates, Characteristics, FAQs,...)

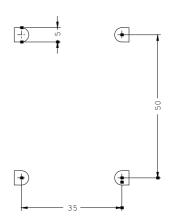
http://support.automation.siemens.com/WW/view/en/3RT1015-2HB41/all

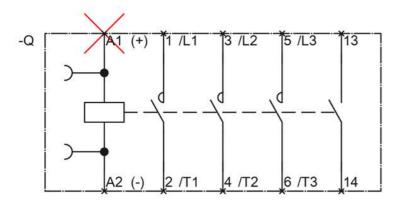
 $Image\ database\ (product\ images,\ 2D\ dimension\ drawings,\ 3D\ models,\ device\ circuit\ diagrams,\ ...)$

http://www.automation.siemens.com/bilddb/cax_en.aspx?mlfb=3RT1015-2HB41









last change: Aug 4, 2014